

SPECIAL COUNCIL (BUDGET) MEETING AGENDA

DECEMBER 21, 2015

10:00 A.M.

COUNCIL CHAMBERS FORT VERMILION, AB



STRATEGIC PRIORITIES CHART

COUNCIL PRIORITIES (Council/CAO)

NOW	ADVOCACY
 RATEPAYER ENGAGEMENT REGIONAL RELATIONSHIPS FISCAL RESPONSIBILITY POTABLE WATER: Availability & Infrastructure CAMPGROUNDS: Expansion and New Boat Docks 	 □ Provincial Government Relationships □ Land Use □ Health Services □ La Crete Postal Service □ Transportation Development
 RECREATION CENTRES & ARENA UPGRADES MASTER FLOOD CONTROL PLAN & FLOOD CONTROL SYSTEMS TRANSPORTATION DEVELOPMENT ECONOMIC DEVELOPMENT INDUSTRY RELATIONS 	Codes: BOLD CAPITALS – Council NOW Priorities CAPITALS – Council NEXT Priorities Italics – Advocacy Regular Title Case – Operational Strategies * See Monthly Capital Projects Progress Report

OPERATIONAL STRATEGIES (CAO/Staff)

	CHIEF ADMINISTRATIVE OFFICER (Joulia)				
1.	RATEPAYER ENGAGEMENT – Citizen Engagement Policy	Sept.		La Crete Library – Lease Agreement AUPE Negotiations – internal review of the	Oct. Dec.
	REGIONAL RELATIONSHIPS – Regional Sustainability Plan Phase II (RFP) REGIONAL RELATIONSHIPS – Rainbow	Oct.		agreement Regional Emergency Planning – Risk & Self- Assessment	Nov.
	Lake Agreement FISCAL RESPONSIBILITY – non-traditional municipal revenue streams	Nov.		Municipal Climate Resilience Workshop Connectivity with NPTC	Nov. Nov.
FC	ONOMIC DEVELOPMENT (Joulia/Byron)		ΔG	RICULTURAL SERVICES (Grant)	
1.	ECONOMIC DEVELOPMENT – Establish Action Plan (Award RFP) TRANSPORTATION DEVELOPMENT – Meet Ministers (P5/Zama, RBLK/Hwy 58) INDUSTRY RELATIONS – Meet Industry Partners	Sept.	1. 2. 3.	MASTER FLOOD CONTROL PLAN – Provincial Endorsement Emergency Livestock Response Plan Easements for Existing Drainage Channel	Oct.
СО	MMUNITY SERVICES (Ron/Len)		PUBLIC WORKS* (Ron/Len)		
1. 2. 3. □	CAMPGROUNDS -build roads in expansion area RECREATION CENTRES & ARENA UPGRADES - Assessment COR Certificate - Self Audit Review Dock expansion plan for campgrounds	Nov. Dec. Dec.	1. 2. 3.	Review Alternate Dust Control Products Review 105 St. Closure (LC) Finalize Meander River Gravel Pit Transfer Hamlet 3 Year Upgrading Plan – Review & Update Engineering Services Procurement RFP Utility Laneway/Back Alley Policy	Dec. Dec. Dec. Dec. Dec.
PL	ANNING & DEVELOPMENT (Byron)		LEGISLATIVE SERVICES (Carol)		
1. 2. 3.	Infrastructure Master Plans LC & FV Design Guide – Award RFP Land Use Framework LC & FV Airports – Infrastructure Review	Oct. Sept. 2016	1. 2. 3.	Website "Content" Review & Update Filing/Records Management Procedures Human Resource Policy Review Communication Plan	Dec Dec
FINANCE (Mark)			ENVIRONMENTAL (Fred)		
1. 2. 3.	FISCAL RESPONSIBILITY – Mill Rate Discussion & Policy AUPE Negotiations (calculations) Multi-year capital plan	Nov. Nov. Dec.	1. 2. 3.	FV Frozen Services Plan Hamlet Easement Strategy	Nov. Dec.

MACKENZIE COUNTY SPECIAL COUNCIL (BUDGET) MEETING

Monday, December 21, 2015 10:00 a.m.

Fort Vermilion Council Chambers Fort Vermilion, Alberta

AGENDA

CALL TO ORDER:	1.	a)	Call to Order	
AGENDA:	2.	a)	Adoption of Agenda	
ADOPTION OF PREVIOUS MINUTES:	3.	a)	December 14, 2015 Special Council (Budget) Meeting	5
DELEGATIONS:	4.	a)	None	
BUSINESS:	5.	a)	Policy FIN025 Purchasing Authority Directive and Tendering Process	13
		b)	Radio Network Agreement – Town of Rainbow Lake Request	33
		c)	Budget Amendment - Pressure Sealer Purchase	37
		d)	Peace Officer Position	39
		e)	Rural Waterline & Truckfills Project	45
		f)	2016 Operating & Capital BudgetGrants to Other Organizations	59
		g)		
		h)		
		i)		
IN CAMERA SESSION:	6.	a)	Request to Purchase Land (NW 1-4, Section 6-109-19-W5M)	

- b) Conflict of Interest Legal Opinion Letter
- c) Communication Protocol Session 1 (2:00 p.m.)

NEXT MEETING DATE:

 a) Special Council (Budget) Meeting Monday, January 11, 2016 10:00 a.m.
 Fort Vermilion Council Chambers

ADJOURNMENT: 8. a) Adjournment

7.



REQUEST FOR DECISION

Meeting:	Special Council (Budget) Meeting				
Meeting Date:	December 21, 2015				
Presented By:	Joulia Whittleton, Chief Adr	ninistrative Officer			
Title:	Minutes of the December 14 Meeting	I, 2015, Special Council (Budget)			
BACKGROUND / PF	ROPOSAL:				
Minutes of the Decer	nber 14, 2015 Special Council	Budget Meeting are attached.			
OPTIONS & BENEF	ITS:				
COSTS & SOURCE	OF FUNDING:				
SUSTAINABILITY P	SUSTAINABILITY PLAN:				
COMMUNICATION:					
Approved council min	nutes are posted on the Count	y website.			
RECOMMENDED A	CTION:				
✓ Simple Majority	Requires 2/3	Requires Unanimous			
That the minutes of t adopted as presente	•	Il Council (Budget) Meeting be			
Author: C. Gabriel	Reviewed by:	CAO:			

MACKENZIE COUNTY SPECIAL COUNCIL MEETING

December 14, 2015 10:00 a.m.

Fort Vermilion Council Chambers Fort Vermilion, AB

PRESENT: Bill Neufeld Reeve

Walter Sarapuk Deputy Reeve (arrived at 10:08 a.m.)

Councillor Jacquie Bateman Peter F. Braun Councillor Elmer Derksen Councillor John W. Driedger Councillor Eric Jorgensen Councillor Josh Knelsen Councillor Ricky Paul Councillor Lisa Wardley Councillor

REGRETS:

ADMINISTRATION: Joulia Whittleton Chief Administrative Officer

Mark Schonken Interim Director of Finance (left the meeting

at 12:07 p.m.)

Ron Pelensky Director of Community Services &

Operations

Len Racher Director of Facilities & Operations (South)

Byron Peters Director of Planning & Development

Fred Wiebe Manager of Utilities
Peng Tian Finance Controller

Carol Gabriel Manager of Legislative & Support

Services/Recording Secretary

Alexandra Codispodi Municipal Intern

ALSO PRESENT: None

Minutes of the Special Council meeting for Mackenzie County held on December 14, 2015 in the Council Chambers at the Fort Vermilion County Office.

CALL TO ORDER: 1. a) Call to Order

Reeve Neufeld called the meeting to order at 10:07 a.m.

AGENDA: 2. a) Adoption of Agenda

MOTION 15-12-955 MOVED by Councillor Driedger

That the agenda be approved as presented.

CARRIED

Deputy Reeve Sarapuk arrived at 10:08 a.m.

MINUTES FROM PREVIOUS MEETING:

3. a) None

DELEGATIONS: 4. a) None

BUSINESS: 5. a) Fort Vermilion Cold Storage, Office/Shop Bay,

Generator

MOTION 15-12-956 MOVED by Councillor Paul

That the 2015 Fort Vermilion Cold Storage/Emergency Generator Building Project funds be redirected to the Fort Vermilion Shop Office Addition and that the additional shop bay be brought to the 2017 budget deliberations.

CARRIED

5. b) La Crete Fire Department – Special Rescue Equipment

MOTION 15-12-957 MOVED by Councillor Knelsen

That the following specialized equipment be included in the 2016 budget and that administration bring forward an amendment to the Fee Scheduled Bylaw:

- Embankment/Low Angle Basic Rescue Kit \$3,595
- Safety Harness \$200 each (minimum 2)
- The Great Wall of Rescue \$3,700
- Equipment Trailer \$6,000

CARRIED

Reeve Neufeld recessed the meeting at 11:08 a.m. and reconvened the meeting at 11:20 a.m.

5. c) La Crete Dump Trailer

Discussion regarding the La Crete dump trailer.

5. d) Vehicle Chart

Detailed review of the acquisition and disposal of vehicles for 2016.

5. e) Fort Vermilion Airport Shelter

Discussion regarding the Fort Vermilion airport shelter.

Reeve Neufeld recessed the meeting at 12:07 p.m. and reconvened the meeting at 12:57 p.m.

5. f) 2016 Operating & Capital Budget

Council and administration reviewed the following:

- 2016 Budget Changes
- 2016 Draft Operating Budget
- Cash Flow Requirement

Reeve Neufeld recessed the meeting at 1:59 p.m. and reconvened the meeting at 2:11 p.m.

Council and administration reviewed the following:

- Cash Flow Requirement
- 2015 Carry Forward Projects
- 2016 Capital Budget
- 2016 Municipal Taxes
- Municipal Reserves

MOTION 15-12-958

MOVED by Councillor Jorgensen

That a Notice of Motion be made to review the minimum tax for crown leased land vs. owned farm land at the budget discussion in April 2016.

CARRIED

MOTION 15-12-959

MOVED by Councillor Driedger

That the Zama Road LOC be added to the 2016 Non-TCA Project list with a budget of \$100,000.

CARRIED

MOTION 15-12-960

MOVED by Councillor Braun

That the original projects ranked 2, 3, or 4 that were not approved

in the 2016 budget be brought back to the 2017 budget deliberations for discussion.

DEFEATED

Reeve Neufeld recessed the meeting at 3:13 p.m. and reconvened the meeting at 3:27 p.m.

5. g) Policy FIN025 Purchasing Authority Directive and Tendering Process

MOTION 15-12-961

MOVED by Councillor Jorgensen

That Policy FIN025 Purchasing Authority Directive and Tendering Process be amended by inserting the matrix as presented and when the contract value does not exceed \$40,000.00 (stacking of contracts shall not be permitted) and the hazard risk is low, and that current contracts be grandfathered until the expiry of their contracts.

DEFEATED

MOTION 15-12-962

MOVED by Councillor Braun

That Policy FIN025 Purchasing Authority Directive and Tendering Process be TABLED to the December 21, 2015 Special Council (Budget) Meeting.

CARRIED

5. h) Grants to Other Organizations

The review of the Grants to Other Organizations to be held at the December 21, 2015 Special Council (Budget) meeting.

Reeve Neufeld recessed the meeting at 4:40 p.m. and reconvened the meeting at 4:48 p.m.

MOTION 15-12-963

MOVED by Deputy Reeve Sarapuk

That Council move in-camera at 4:48 p.m. to discuss AUPE Negotiations.

CARRIED

MOTION 15-12-964

MOVED by Councillor Bateman

That Council move out of camera at 5:48 p.m.

CARRIED

IN CAMERA SESSION: 6. a) AUPE Negotiations

Councillor Wardley declared herself in conflict of interest and requested to be removed from the AUPE Negotiating Committee.

MOTION 15-12-965 MOVED by Councillor Bateman

That the negotiating committee be authorized to proceed with

AUPE negotiations as discussed.

CARRIED

IN CAMERA SESSION: 6. b) Request to Purchase Land (NE 1-4, Section 6-109-19-

W5M)

MOTION 15-12-966 MOVED by Councillor Braun

That the Request to Purchase Land (NE 1-4, Section 6-109-19-W5M) be TABLED to the December 21, 2015 Special Council

(Budget) meeting.

CARRIED

NEXT MEETING DATE: 7. a) Next Meeting Date

Special Council (Budget) Meeting Monday, December 21, 2015

10:00 a.m.

Fort Vermilion Council Chambers

ADJOURNMENT: 8. a) Adjournment

MOTION 15-12-967 MOVED by Councillor Jorgensen

That the Special Council Budget meeting be adjourned at 5:49

p.m.

CARRIED

These minutes will be presented to Council for approval on December 21, 2015.

Bill Neufeld Reeve Joulia Whittleton Chief Administrative Officer





REQUEST FOR DECISION

Meeting: Special Council (Budget) Meeting

Meeting Date: December 21, 2015

Presented By: Joulia Whittleton, Chief Administrative Officer

Title: Policy FIN025 Purchasing Authority Directive and Tendering

Process – COR/SECOR Requirement

BACKGROUND / PROPOSAL:

An example of matrix:

Mackenzie County Council established <u>FIN025 Purchasing Authority Directive and Tendering Policy</u> (attached). The policy includes a section relative to COR/SECOR requirements.

OPTIONS & BENEFITS:

The following information was presented to Council at their December 14, 2015 Special Council meeting:

Mackenzie County has an option to introduce a matrix for COR/SECOR requirements for contract work. Before establishing the matrix, council must remember that the prime reason for COR/SECOR is to promote healthy and safe working environment for all (contractors and municipal employees). While various opinions exist what is safe and unsafe, and how this should be established, it is administrative members who will be required to provide proof of their due diligence/records if an incident occurs. The current policy permits hiring non-COR/SECOR certified contractors, but does not provide a specific guideline. This led to questions by some whether other motives (not health and safety) are at play when the COR/SECOR requirements are determined. As per administration's prior message, it would be ideal for all contractors to have either COR or SECOR as this elevates the health and safety awareness within their companies and may save a life. The County's current policy encourages noncertified contractors to obtain one. This can be positive for them as it opens work opportunities for them in other industries where COR/SECOR is mandatory.

Author:	Reviewed by:	CAO:	JW	

COR/SECOR required:

- When the County can transfer prime responsibility for a project to a Contractor as defined in OH&S Act;
- When the project is considered high hazard (i.e. blasting) and no internal expertise exists (no task specific procedure/safe work practice to guide and/or a hazards assessment cannot be adequately achieved due to lack of internal expertize relative to the task)

COR/SECOR may not be required:

- Consulting services;
- Services received from contractors/suppliers on their premises;
- Equipment paid hourly from the County hired equipment list (companies with COR/SECOR receive 80% per for road builders rate, non-certified contractors received 70% road builders rate, see PW018 Hiring of Private Equipment Policy);
- When the dollar value of the contract does not exceed
 _____(stacking of contracts shall not be permitted).

Council defeated the following motion at their December 14 meeting:

"That Policy FIN025 Purchasing Authority Directive and Tendering Process be amended by inserting the matrix as presented and when the contract value does not exceed \$40,000.00 (stacking of contracts shall not be permitted) and the hazard risk is low, and that current contracts be grandfathered until the expiry of their contracts.",

and made a tabling motion for this item.

Administration understood that Council would like to see a listing of contractors to whom an exemption could be granted. The following two groups of contractors were mentioned:

- 1. Campgrounds Caretakers
- 2. Waste Transfer Stations Caretakers

Instead of including the listing of specific contracts, administration recommends that the following be included in the policy:

The COR/SECOR exemption may be granted to a contractor under the following conditions (all must be satisfied):

- The County's contract is with an individual and not a corporation.
- The County is the sole employer of the contractor for the duration of the contract's term.
- There are no employees working for the holder of the contract with the County (although an occasional substitute is permitted but must be granted by the County on case by case basis).
- The individual's services under a contract are limited to labour services, and no or limited specialized equipment provided under the contract, with WCB coverage through the County's WCB account.

Author:	Reviewed by:	CAO:	JW

Administration recommends that Council proceeds with amending the Policy as per the initial motion with the proposed exemptions and applicable wording.

COSTS & SOURCE OF I	-UN	DING:	
NA			
SUSTAINABILITY PLAN	<u>:</u>		
COMMUNICATION:			
The Policy changes will b	e ad	vertised.	
RECOMMENDED ACTIO	<u>N:</u>		
☐ Simple Majority	V	Requires 2/3	Requires Unanimous
For discussion.			
Author:		Reviewed by:	CAO: IW

Mackenzie County

Title	Purchasing Authority Directive and Tendering	Policy No:	FIN025
	Process		

Legislation Reference	Municipal Government Act, Section 209 and 248 (1) and
	Part 5

Purpose

- To provide Council and municipal employees with a clear understanding of purchasing authority, what that purchasing authority is, and the process in which the municipality is committed to an expenditure, and approval for payment of such an expenditure.
- To establish a policy for the tendering for the supply of goods and services and the subsequent opening and award of contracts.

Policy Statement, Definitions and General Guidelines

1. Policy Statement

Policy will provide guidelines for the purchase of goods and services and for the tendering process.

2. Definitions

Recurring expenditure:

 For the purpose of this policy, "Recurring" expenditures shall include items such as utilities, telephone, lease payments, contract payments, payroll or items as identified by the Chief Administrative Officer (examples of nonrecurring expenditure: traveling, training & education).

Tender:

• For the purpose of this policy, "tender" means an invitation to tender, bid, quotations and requests for proposals.

Bidder:

 For the purpose of this policy, "bidder" means a person, groups of persons, corporation or agency that submits a tender for the supply of goods and/or services to the municipality.

Local Supplier:

 For the purpose of this policy, "local supplier" means a business located within the Mackenzie County including Towns of High Level and Rainbow Lake.

Council:

• For the purpose of this policy, "Council" means Council as whole.

Designated Officer:

 For the purpose of this policy, "Designated Officer" means an individual or individuals as described in the MGA.

COR:

The Certificate of Recognition (COR) in safety is issued to employers who
develop and implement health and safety programs that meet established
standards. COR is an essential component of WCB's Partners in Injury (PIR)
program. Certificates for the Alberta construction industry are issued by the
Alberta Construction Safety Association and are co-signed by Alberta Human
Resources and Employment.

SECOR

Small employer COR. Specifically designated for organizations with 10 employees or less.

3. Responsibilities

Chief Administrative Officer (CAO) and/or Designated Officer will:

- a) Provide requisition forms and procedures to support the implementation of this policy.
- b) Reserve the right to remove or amend the purchasing authority for any staff position of the municipality.

Chief Administrative Officer (CAO) and/or Designated Officer and the Reeve and/or Deputy Reeve will:

c) Be the signatories required on all contract and agreement documents for purchases approved by Council.

Director of Finance will:

- d) Provide procedures for the processing of invoices and statements.
- e) Provide procedures for the recording of purchases into inventory.
- f) Provide procedures for the recording of capital assets additions.
- g) Provide the capital budget projects codes annually and as required.
- h) Provide capital and operating income statements at no less than monthly frequency and reasonably upon request to the department heads for their review to supplement spending monitoring.

CAO, Directors and Managers will:

- i) Ensure that all tendering and purchasing complies with this policy.
- j) Ensure the proper coding of their departmental invoices to operating and capital codes.

k) Review the monthly capital and operating income statements and provide comments for the monthly variance report prepared for Council by the Finance Department.

4. Purchasing from Local Suppliers

Council recognizes that it is in the best interest of the region to encourage local supply of required goods and services and is therefore committed to purchasing, where permitted, from the local suppliers where costs and quality are competitive and comparable, considering travel time, specifications and investment in local communities.

Purchasing Authority

5. List of positions authorized to commit expenditures on behalf of the municipality with the maximum amounts those positions are authorized to commit:

a) Chief Administrative Officer	As approved by Budget
Director of Finance	\$10,000
Director of Community Services & Operations (North	h) \$10,000
Director of Facilities & Operations (South)	\$10,000
Director of Planning & Development	\$10,000
Manager of Legislative and Support Services	\$10,000
Utilities Manager	\$10,000
Zama Site Manager	\$10,000
Agricultural Field Man	\$10,000

b) Delegated Expenditure Authority:

Other municipal employees may make purchases under a written authorization of their respective directors, providing these expenditures have been approved in the current budget and they are not exceeding the maximum allowable commitment amounts for the respective department head positions. All written authorizations are to be approved (prior) by the CAO or by the Designated Officer. The Finance Department will receive the original approved written authorizations, and will maintain an up to date list of delegated expenditure authorities.

6. Spending Authority in a Disaster Situation

a) In a disaster situation, defined by the Chief Administrative Officer or the Director of Disaster Services, authority is granted to spend up to \$50,000 without the need to tender on the sole authority of the Chief Administrative Officer or the Director of Disaster Services. During the disaster, spending in excess of \$50,000 is to be approved by Reeve or Deputy Reeve, or in absence of both, any Councillor, and the Chief Administrative Officer or the Director of Disaster Services without the need to tender.

7. Regulations

Notwithstanding the above authorizations, the following regulations shall apply:

- a) No expenditure or total of such expenditures shall exceed the approved budget amount of each general ledger code without prior authorization of the CAO or Council.
- b) Where a required purchase exceeds the authority noted above, approval of such purchase shall be obtained from the CAO or Council prior to the commitment of the purchase. Approval is deemed to be given when the CAO signs and dates the purchase order requiring approval.
- c) It shall be the responsibility of each individual preparing a purchase order to know the estimated amount and not to exceed his/her limit or budget; the individual requesting approval must identify available funds for the required expenditure.
- d) It shall be the responsibility of each department head to assure that an invoice is coded to the correct general ledger code. At no time is an expenditure to be coded to another department/function to which it does not belong.
- e) Where expenditures are recurring the CAO shall review and approve such expenditures for payment. Should a department head request that recurring expenditures are required and approved by him/her prior to payment, that department head shall advise the CAO in writing of such requests identifying what recurring expenditures he/she wishes to review.

8. Tendering Process and Proposal Call Process

a) Tenders shall be requested from not less than the number of sources listed below, all tender documents to be retained for a period of not less than two years and copies to be submitted to the Finance Department. In addition, the following criteria shall be used for determining if Council decision is required in awarding a tender:

Purchase Scale	Minimum Approval Level on Invoice for Budgeted Expenditures	Tender Requirement	Council Approval Requirement
Up to \$500	Leadhand or Controller via written authorization from an appropriate Director	Phone quotes or catalog pricing are encouraged to compare prices	No
>\$500 to \$5,000	Leadhand or Controller via written authorization from an appropriate Director and Directors	Phone quotes or catalog pricing for price comparison is required	No
>\$5,000 to \$10,000	Directors	Three written quotations	No
>\$10,000 to \$74,999 for goods and materials; and >\$10,000 to \$199,999 for construction projects	Directors and CAO	Three written quotations	No
\$75,000 and up for goods and materials; and \$200,000 and up for construction projects	Directors and CAO	Open advertised tenders or proposal as approved by Council and as per New West Partnership Trade Agreement (NWPTA)	Yes (tender contract to be signed by CAO and Reeve)

- b) Where tenders are received that do not comply with Section 8(a), or where three (3) tenders cannot be obtained, the tenders received will be accepted provided that:
 - Tenders or quotes have been requested from local suppliers of the goods or services required for goods and materials under \$74,999 and for construction projects under \$199,999,
 - ii. Tenders received which are believed to reflect a fair market price based on the conditions of the request for quotes, and
 - iii. The successful bidder is capable of providing the goods or services as per the conditions of the request for tender or quote.
- c) Where the nature of the services required does not provide for public the competition necessary for the tendering process, Council may by resolution, or the CAO in writing, provide for special tendering and award processes. Examples of these are invitational tenders, legal, architectural and engineering services, accommodations.
- d) No tenders are required when group-purchasing programs are utilized (AAMD&C and AUMA group purchases), but periodic price check must be

conducted.

e) Standing quotations may be obtained and used to satisfy the requirements in Section 8(a) for the time period the vendor agrees to honour the quotation.

9. Request for Tender Process (excludes quotes)

- a) Sealed tenders shall be processed in the following manner:
 - i. Sealed tenders to be received marked in the specified manner prior to the designated tender closing. Each tender must be time and date stamped upon receipt and must be kept confidential in a secure place.
 - ii. The sealed tender will be considered invalid if opened prior to the public opening, or if the contents are disclosed to any municipal staff member prior to the public opening.
 - iii. The tender opening shall be held at the Fort Vermilion Corporate office in a presence of CAO or designated officer or Council and be recorded using a Tender Document Form.
 - iv. A summary of the tender opening shall be included in the council meeting minutes.
- b) Withdrawal of a sealed or written tender will only be accepted prior to deadline for receipt of tenders. The request to withdraw the tender must be received in writing.

10. Information to Bidder

- a) Each request for a sealed tender shall provide a clearly defined description of the goods or services required by the municipality, and shall include a statement that the terms of this policy shall apply to each tender.
- b) If additional information is developed during the request for sealed or written tenders, due to meetings, questions raised, or changes in specifications, this information shall be forwarded in writing to all bidders.
- c) Where telephone quotations or written quotes are requested, staff shall ensure that the same information and deadline is given to each person quoting.
- d) No information regarding tenders or bidders will be released until a tender has been closed. Details of a specific tender are not to be disclosed in accordance with the Freedom or Information and Protection of Privacy Act. The name of a bidder, the date of a tender, the unit or lump sum price may be disclosed.

11. Security, Bonding and Other Requirements

a) Prior to awarding of the contract, all security, insurance, and if required naming

- the Municipality as an additional insured, and Workers Compensation Board requirements as required at the closing time of the tender, shall be in place.
- b) A bid deposit will be forfeited to the municipality if the successful bidder fails to accept the award of tender within 15 days after award of tender.
- c) A Performance Bond or equitable security is required and the successful bidder shall submit it to the municipality following the award of tender, within the time specified, and the municipality shall retain the Performance Bond until the terms of the tender are complete. The Performance Bond will be forfeited to the municipality if the successful bidder fails to comply with the terms and conditions of the award.

A Performance Bond must be obtained for all projects per the following threshold:

Road Infrastructure Projects	Water/Sewer Infrastructure (underground construction)	Buildings
\$200,000 and up	\$75,000 and up	\$100,000 and up

- d) All security and bonding documents shall be held in a safe at the Fort Vermilion Corporate Office.
- e) A contractor shall be required to have COR/SECOR certification for all municipal works whereby the contractor is considered "the prime contractor" as per the Occupational Health and Safety Act.
 - For the municipal works whereby a contractor is not considered "the prime contractor" as per the Occupational Health and Safety Act, preference may be given to the contractors that hold COR/SECOR and consideration may be given to contractors that are not certified. When engaging a non-certified contractor, the County will follow the applicable safety orientation procedures as required under the Occupational Health and Safety Act for the respective projects/works and/or internal safety policies and procedures.
- f) Administration will maintain an approved list of contractors.

12. Analysis of Tenders

- a) The following factors, presented without any priority, may be used to evaluate all bids received:
 - i. **Price**, based on the same FOB location, same currency including goods and services tax, and with discounts applied.
 - ii. **Record** of a bidder's previous performance on quality, experience, service, delivery and safety.
 - iii. **Ability** of the bidder to meet the requirements of the tender regarding quality, specifications, delivery and service.

- iv. **Standardization** of goods to reduce inventory and future costs.
- v. **Bulk Purchasing**, through larger quantities, cumulative quantities or bulk packaging.
- vi. Life Cycle Costs of goods or services.
- b) The municipality reserves the right to reject any and all tenders for any cause, to award tenders based on conditions other then price, or to reject all tenders without cause.
- c) The municipality shall not accept tenders, quotations or the supply of services from contractors or suppliers of services who have initiated litigation against the municipality, for a period of one year after the litigation is resolved.

13. Contingency Allowances

- a) Contingency allowances may only be spent to meet the costs of unexpected site conditions, which prevent the contractor from meeting the project specifications as approved by Council.
- b) Contingency allowances and unspent project funds may only be applied to changes in project specifications and approved by CAO or designated officer or Council.

	Date	Resolution Number
Approved	11-Dec-07	07-12-1120
Amended	09-Dec-08	08-12-979
Amended	30-Mar-11	11-03-278
Amended	12-Dec-11	11-12-970
Amended	09-Oct-12	12-10-650
Amended	30-Jan-15	15-01-058
Amended	22-Jun-15	15-06-463

Mackenzie County

Title	Hiring of Private Equipment	Policy No:	PW018

Legislation Reference	MGA Section 18
-----------------------	----------------

Purpose

To establish a procedure and standards for the hiring of private equipment to complete municipal work.

Policy Statement and Guidelines

From time to time the municipality requires equipment, to assist with municipal work. The municipality will hire private equipment off of the equipment list.

Definitions:

Private equipment shall be defined as any equipment which is owned and operated by an individual, partnership, or corporation.

The hired equipment list is an ongoing list of privately owned equipment that the County may hire from time to time.

Guidelines:

- 1. The private equipment on the Mackenzie County equipment list shall be the first source of equipment to be hired when privately owned equipment is required for work within the Mackenzie County.
- 2. Contractors complete a Hired Equipment Form (Attached Schedule "A"), and must have a current WCB account, Certificate of Insurance with a minimum of two million dollars liability, to remain on the list. Vehicles and equipment must have a current Alberta CVIP, and commercial license plates.
- 3. Mackenzie County may apply the following considerations when hiring equipment:
 - Past work history with the County along with the cooperative record of the contractor making equipment available to the County in times of need or difficult situations;
 - the experience of the operator, the suitability, productivity and condition of the equipment.
- 4. Equipment must be in good working condition. Supervisors may dismiss equipment that is in poor condition.

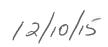
- 5. Contractors must supply experienced operators with proper PPE, and training certificates to complete the required task, in a safe and efficient manner.
- 6. Private equipment from contractors shall be hired only if they have no outstanding accounts (including taxes) with the municipality and are not involved in any legal action against Mackenzie County.
- 7. A list of all equipment shall be prepared for public information in accordance with the Freedom of Information and Protection of Privacy Act.
- 8. Contractors without a valid COR/SECOR shall be paid 70% of the current years Alberta Road Builders Rates. The Purchasing Authority Directive and Tendering Process Policy applies.
- 9. Contractors with a valid COR/SECOR shall be paid 80% of the current years Alberta Road Builders Rates.
- 11. Once per year, the municipality will advertise that the County is accepting hired equipment updates, and new registrations for the hired equipment list.
- 12. All Contractors of equipment on the hired equipment list must follow Mackenzie County's Policies and procedures.

	Date	Resolution Number
Approved	02-Jan-17	02-025
Amended	03-Mar-25	03-191
Amended	10-Jun-15	15-06-420

		Н	IRED EQUIP	MENT LIST			
Company Name	Contact Name	Phone Number	Fax Number	Power Unit	WCB Coverage	Insurance Expiry	COR#
1156297 Alberta Ltd	Norm Franklin	T: 926-0705 C: 926-0705	926-3075	1 ton Welding truck	YES	20-Sep-15	NO COR/SECOR
1156297 Alberta Ltd	Norm Franklin	T: 926-0705 C: 926-0705	926-3075	Gravel Truck	YES	20-Sep-15	NO COR/SECOR
1156297 Alberta Ltd	Norm Franklin	T: 926-0705 C: 926-0705	926-3075	Gravel Truck	YES	20-Sep-15	NO COR/SECOR
A&L Maintenance	Jake Reimer	780-841-5464	irreimer2@gmail.com	Hydro-Vac Flusher	YES	18-Sep-16	NO COR
A&L Maintenance	Jake Reimer	780-841-5464	irreimer2@gmail.com	Washer/Steam er	YES	18-Sep-16	NO COR
A&L Maintenance	Jake Reimer	780-841-5464	irreimer2@gmail.com	GMC Cabover	YES	18-Sep-16	NO COR
All Peace Contractors	John or Bill Wiebe	T: 926-1737 C: 926-0259	780-928-4135 apc@allpeacecontract ors.com 780-928-4135	Snow Maker	YES	1-Apr-16	20150323-SE9935
All Peace Contractors	John or Bill Wiebe	T: 926-1737 C: 926-0259	apc@allpeacecontract ors.com	Snow Maker	YES	1-Apr-16	20150323-SE9935
Arrowhead Contracting Ltd.	Peter W. Wieler	T: 927-4417 C: 841-8417	927-4417	Gravel Truck	YES	16-Apr-16	20140318-SE4449
Arrowhead Contracting Ltd.	Peter W. Wieler	T: 927-4417 C: 841-8417	927-4417	Gravel Truck	YES	16-Apr-16	20140318-SE4449
Arrowhead Contracting Ltd.	Peter W. Wieler	T: 927-4417 C: 841-8417	927-4417	Water Truck	YES	16-Apr-16	20140318-SE4449
Boss Services	Howard Donald	T: 321-3981 C: 841-1067	780-321-3925 howard.donald@boss- services.ca	Trucks	YES	27-Mar-16	20121107-8364
Boss Services	Howard Donald	T: 321-3981 C: 841-1067	780-321-3925 howard.donald@boss- services.ca	Graders	YES	27-Mar-16	20121107-8364
Boss Services	Howard Donald	T: 321-3981 C: 841-1067	780-321-3925 howard.donald@boss- services.ca	Loaders	YES	27-Mar-16	20121107-8364
Boss Services	Howard Donald	T: 321-3981 C: 841-1067	780-321-3925 howard.donaid@boss- services.ca	Mulchers	YES	27-Mar-16	20121107-8364
Boss Services	Howard Donald	T: 321-3981 C: 841-1067	780-321-3925 howard.donald@boss- services.ca	Rock Trucks	YES	27-Mar-16	20121107-8364
Boss Services	Howard Donald	T: 321-3981 C: 841-1067	780-321-3925 howard.donald@boss- services.ca	Dozers	YES	27-Mar-16	20121107-8364
Boss Services	Howard Donald	T: 321-3981 C: 841-1067	780-321-3925 howard.donald@boss- services.ca	Excavators	YES	27-Mar-16	20121107-8364
Boss Services	Howard Donald	T: 321-3981 C: 841-1067	780-321-3925 howard.donald@boss- services.ca	Snow Cat	YES	27-Mar-16	20121107-8364
Buffalo Head Ventures	John Wolfe	T: 928-4909 C: 926-6864	928-4048	Crawler	YES	21-Oct-15	20140110-SE3670
Buffalo Head Ventures	John Wolfe	T: 928-4909 C: 926-6864	928-4048	Crawler	YES	21-Oct-15	20140110-SE3670
Buffalo Head Ventures	John Wolfe	T: 928-4909 C: 926-6864	928-4048	Crawler	YES	21-Oct-15	20140110-SE3670
Buffalo Head Ventures	John Wolfe	T: 928-4909 C: 926-6864	928-4048	Hoe	YES	21-Oct-15	20140110-SE3670
Dreidger Construction	Viil Dreidger	T: 926-9403	villd@gmail.com	Buncher	YES	14-May-16	20140307-3919
Dreidger Construction	Vill Dreidger	T: 926-9403	villd@gmail.com	Skidder	YES	14-May-16	20140307-3919
Dreidger Construction	Vill Dreidger	T: 926-9403	villd@gmail.com	Processor	YES	14-May-16	20140307-3919
Dreidger Construction	Vill Dreidger	T: 926-9403	villd@gmail.com	Mulchers	YES	14-May-16	20140307-3919
Dreidger Construction	Vill Dreidger	T: 926-9403	villd@gmail.com	Dozers	YES	14-May-16	20140307-3919



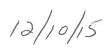
Dreidger							
Construction	Vill Dreidger	T: 926-9403	villd@gmail.com	Excavators	YES	14-May-16	20140307-3919
Dreidger							
Construction	Vill Dreidger	T: 926-9403	villd@gmall.com	Grader	YES	14-May-16	20140307-3919
Dreidger	\/III Decident	T. 000 0400		Destros	MEG	14 84-11 10	20140207 2010
Construction	Vill Dreidger	T: 926-9403	villd@gmail.com	Packer	YES	14-May-16	20140307-3919
Dreidger	Vill Droidsor	T: 926-9403		Rock Trucks	VEC	14 May 16	204 40207 2040
Construction	Vill Dreidger	1. 920-9403	villd@gmail.com	ROCK TIUCKS	YES	14-May-16	20140307-3919
Dreidger	Vill Decident	T: 926-9403		Tractor truck	VEC	14 May 16	20440207 2040
Construction	Vill Dreidger	1. 920-9403	villd@gmail.com	Tractor truck	YES	14-May-16	20140307-3919
Dreidger	Vill Dreidger	T: 926-9403	villd@gmail.com	Dump Trucks	YES	14-May-16	20140307-3919
Construction	VIII Di elagei	1. 920-9403	viiid@gmaii.com	Dump Hucks	153	14-101ay-10	20140307-3919
Dreidger	Vill Dreidger	T: 926-9403	villd@gmail.com	Water Truck	YES	14-May-16	20140307-3919
Construction Dreidger	VIII Di elugei	1. 920-9403	viiid@gmaii.com	water fluck	152	14-Way-10	20140307-3919
Construction	Vill Dreidger	T: 926-9403	villd@gmail.com	Winch Truck	YES	14-May-16	20140307-3919
Construction	VIII Di elagei	1. 920-9400	finelineservices2010@	WHICH THUCK	163	14-Iviay-10	20140307-3919
Fine Lines Service	Eric Carter	C: 841-8805		Gravel Truck	YES	20 4== 16	20121222 00202
Fille Lines Service	Enc Carter	C. 041-0005	gmail.com	Graver Huck	TES	29-Apr-16	20131222-SE3593
Fina Linea Časaisa	F-:- 0t	0. 044 0005	finelineservices2010@	Dialoga to colog	1/50	00 4 40	00404000 050500
	Eric Carter	C: 841-8805	gmail.com	Picker trucks	YES	29-Apr-16	20131222-SE3593
Froese Enterprises	Datas Farana	T: 928-2494	peterfroese.fel@gmail.	O		0.1 40	00450404 050700
Ltd.	Peter Froese	C: 841-1694	com	Gravel Truck	YES	2-Jan-16	20150131-SE9723
Froese Enterprises		T: 928-2494	peterfroese.fel@gmail.				
Ltd.	Peter Froese	C: 841-1694	com	Pup trailer	YES	2-Jan-16	20150131-SE9723
Froese Enterprises		T: 928-2494	peterfroese.fel@gmail.				
Ltd.	Peter Froese	C: 841-1694	com	Hydro-Vac	YES	2-Jan-16	20150131-SE9723
Good Brothers			****				
Construction 2002		T: 926-2758	780-926-2565	Loader/Backho			
Ltd.	Pete Fehr	C: 926-6671	pete@gbc2002ltd.net	es	YES	3-Jun-16	20140522-5209
Good Brothers							
Construction 2002		T: 926-2758	780-926-2565				
Ltd.	Pete Fehr	C: 926-6671	pete@gbc2002ltd.net	Excavators	YES	3-Jun-16	20140522-5209
Good Brothers							
Construction 2002		T: 926-2758	780-926-2565	_			
Ltd.	Pete Fehr	C: 926-6671	pete@gbc2002ltd.net	Dozers	YES	3-Jun-16	20140522-5209
Good Brothers			170				
Construction 2002		T: 926-2758	780-926-2565				
Ltd.	Pete Fehr	C: 926-6671	pete@gbc2002itd.net	Compactors	YES	3-Jun-16	20140522-5209
Good Brothers	1						
Construction 2002		T: 926-2758	780-926-2565				
Ltd.	Pete Fehr	C: 926-6671	pete@gbc2002ltd.net	Trucks	YES	3-Jun-16	20140522-5209
Jakes Water		T: 928-2419	780-928-4036	Water Truck -			
Service	Jake Tiechroeb	C: 841-4563	jateichroeb@gmail.co	Non Potable	NO COVERAGE	25-Nov-15	NO COR/SECOR
Krahn Logging	Jake Hechibeb	T:926-8884	m	NonFolable	NO COVERAGE	25-1107-15	NO CONSECUR
	Con Keeba	C:926-0344	926-8889	Croudor	YES	20 lun 15	20141210 0645
(829359 Ab Ltd)	Cory Krahn	T:926-8884	920-0009	Crawler	159	30-Jun-15	20141218-8645
Krahn Logging	Con Kroho	C:926-0344	026 0000	Crawler	VEC	20 lun 45	20141210 0645
(829359 Ab Ltd)	Cory Krahn	ļ	926-8889	Crawlei	YES	30-Jun-15	20141218-8645
Krahn Logging	Canal Kaaba	T:926-8884	000 0000	C1	VEO	20 1 45	004 44040 0045
(829359 Ab Ltd)	Cory Krahn	C:926-0344	926-8889	Crawler	YES	30-Jun-15	20141218-8645
Krahn Logging		T:926-8884	000 0000	5		00 1 15	
(829359 Ab Ltd)	Cory Krahn	C:926-0344	926-8889	Delimber	YES	30-Jun-15	20141218-8645
Krahn Logging	0	T:926-8884	000 0000			00 1 17	00444040
(829359 Ab Ltd)	Cory Krahn	C:926-0344	926-8889	Excavator	YES	30-Jun-15	20141218-8645
Krahn Logging		T:926-8884	055 555				
(829359 Ab Ltd)	Cory Krahn	C:926-0344	926-8889	Excavator	YES	30-Jun-15	20141218-8645
Krahn Logging		T:926-8884	000.000				
(829359 Ab Ltd)	Cory Krahn	C:926-0344	926-8889	Excavator	YES	30-Jun-15	20141218-8645
Krahn Logging		T:926-8884					
(829359 Ab Ltd)	Cory Krahn	C:926-0344	926-8889	Feller Buncher	YES	30-Jun-15	20141218-8645
Krahn Logging		T:926-8884					
(829359 Ab Ltd)	Cory Krahn	C:926-0344	926-8889	Feller Buncher	YES	30-Jun-15	20141218-8645
Krahn Logging		T:926-8884					
(829359 Ab Ltd)	Cory Krahn	C:926-0344	926-8889	Gravel Truck	YES	30-Jun-15	20141218-8645
Krahn Logging		T:926-8884					
	IO	1	000 0000	Crovel Taylor	VEC	30-Jun-15	20141218-8645
(829359 Ab Ltd)	Cory Krahn	C:926-0344	926-8889	Gravel Truck	YES	30-3411-13	20141210-0043
(829359 Ab Ltd) Krahn Logging	Cory Krann	T:926-8884	926-8889	Gravei Truck	iE2	30-3011-13	20141210-0043
	Cory Krahn	 	926-8889	Lowbed	YES	30-Jun-15	20141218-8645



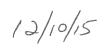
	Cory Krahn	T:926-8884 C:926-0344	926-8889	Skid Steer	YES	30-Jun-15	20141218-8645
Krahn Logging (829359 Ab Ltd)	Cory Krahn	T:926-8884 C:926-0344	926-8889	Skid Steer	YES	30-Jun-15	20141218-8645
Krahn Logging (829359 Ab Ltd)	Cory Krahn	T:926-8884 C:926-0344	926-8889	Skidder	YES	30-Jun-15	20141218-8645
Krahn Logging (829359 Ab Ltd)	Cory Krahn	T:926-8884 C:926-0344	926-8889	Tractor truck	YES	30-Jun-15	20141218-8645
Krahn Logging (829359 Ab Ltd)	Cory Krahn	T:926-8884 C:926-0344	926-8889	Tridem End dump	YES	30-Jun-15	20141218-8645
Krahn Logging (829359 Ab Ltd)	Cory Krahn	T:926-8884 C:926-0344	926-8889	Tridem End dump	YES	30-Jun-15	20141218-8645
Krahn Logging (829359 Ab Ltd)	Cory Krahn	T:926-8884 C:926-0344	926-8889	Water Truck	YES	30-Jun-15	20141218-8645
La Crete Water	Willy Klassen	T: 928-2632 C: 841-1817	587-743-0143 lacretewater@gmail.co m	Water Truck	YES	31-Dec-15	20130913-SE2472
La Crete Water	Willy Klassen	T: 928-2632 C: 841-1817	587-743-0143 lacretewater@gmail.co m	Water Truck	YES	31-Dec-15	20130913-SE2472
	Willy Klassen	T: 928-2632 C: 841-1817	587-743-0143 lacretewater@gmail.co m	Water Truck	YES	31-Dec-15	20130913-SE2472
Lewsaw Oilfield Services Ltd o/a Lewsaw Hydrovac Services	Tyrone Lewsaw	T: 502-4188 C: 926-5794	926-5793	Hydro-Vac	YES	16-Dec-15	NO COR/SECOR
North West Trenching Ltd	Joe Neudof Rob Dyck Darcy Wiebe	C: 926-0289 C: 926-6735 C: 926-6745	928-3132 nwtl.rob@gmail.com	Backhoes	YES	8-Mar-16	Awaiting COR Certification
North West Trenching Ltd	Joe Neudof Rob Dyck Darcy Wiebe	C: 926-0289 C: 926-6735 C: 926-6745	928-3132	Crawlers	YES	8-Mar-16	Awaiting COR Certification
North West Trenching Ltd	Joe Neudof Rob Dyck Darcy Wiebe	C: 926-0289 C: 926-6735 C: 926-6745	928-3132 nwtl.rob@gmail.com	Directional Drills	YES	8-Mar-16	Awaiting COR Certification
North West Trenching Ltd	Joe Neudof Rob Dyck Darcy Wiebe	C: 926-0289 C: 926-6735 C: 926-6745	928-3132 nwtl.rob@gmail.com	Excavators	YES	8-Mar-16	Awaiting COR Certification
North West Trenching Ltd	Joe Neudof Rob Dyck Darcy Wiebe	C: 926-0289 C: 926-6735 C: 926-6745	928-3132 nwtl.rob@gmail.com	Water Truck	YES	8-Mar-16	Awaiting COR Certification
North West Trenching Ltd	Joe Neudof Rob Dyck Darcy Wiebe	C: 926-0289 C: 926-6735 C: 926-6745	928-3132	Picker trucks	YES	8-Mar-16	Awaiting COR Certification
North West Trenching Ltd	Joe Neudof Rob Dyck Darcy Wiebe	C: 926-0289 C: 926-6735 C: 926-6745	928-3132 nwtl.rob@gmail.com	Winch Truck	YES	8-Mar-16	Awaiting COR Certification
North West Trenching Ltd	Joe Neudof Rob Dyck Darcy Wiebe	C: 926-0289 C: 926-6735 C: 926-6745	928-3132 nwtl.rob@gmail.com	Tandem gravel truck	YES	8-Mar-16	Awaiting COR Certification
North West Trenching Ltd	Joe Neudof Rob Dyck Darcy Wiebe	C: 926-0289 C: 926-6735 C: 926-6745	928-3132 nwtl.rob@gmail.com	Drill Van	YES	8-Mar-16	Awaiting COR Certification
North West Trenching Ltd	Joe Neudof Rob Dyck Darcy Wiebe	C: 926-0289 C: 926-6735 C: 926-6745	928-3132 nwtl.rob@gmail.com	Hydrovacs	YES	8-Mar-16	Awaiting COR Certification
Northern Rain Ent.	John Banman	C: 841-9111	780-927-4712 john.nre@gmail.com	Gravel Truck	YES	7-Dec-15	NO COR/SECOR
Northern Rain Ent.	John Banman	C: 841-9111	780-927-4712 john.nre@gmail.com	Skid Steer	YES	7-Dec-15	NO COR/SECOR
Norwood Transport	Simon Driedger	C: 926-0265	928-3662 norwoodtrans@outl ook.com	Body Job	YES	1-Oct-16	Letter of Intent
Norwood Transport	Simon Driedger	C: 926-0265	928-3662 norwoodtrans@outl ook.com	Body Job	YES	1-Oct-16	Letter of Intent



	1	1	020.2662				
Norwood Transport	Simon Driedger	C: 926-0265	928-3662				
Inorwood Fransport	Simon Driedger	C: 926-0265	norwoodtrans@outl ook.com	Bobcats	YES	1-Oct-16	Letter of Intent
			928-3662	Dobcats	123	1-000-10	Letter of intent
Norwood Transport	Simon Driedger	C: 926-0265	norwoodtrans@outl				
Transport	Dinion Dricago	0. 520-5265	ook.com	Loaders	YES	1-Oct-16	Letter of Intent
Pine Ridge		T:928-2200	OOK.COM	2000010	ILO	1 000 10	Letter of litterit
Chippers	John J. Peters	C:841-2510	928-2100	Air Booster	YES	1-Oct-15	20140129-4608
Pine Ridge		T:928-2200				1 000 10	20110120 1000
Chippers	John J. Peters	C:841-2510	928-2100	Chipper	YES	1-Oct-15	20140129-4608
Pine Ridge		T:928-2200					20110120 1000
Chippers	John J. Peters	C:841-2510	928-2100	Chipper	YES	1-Oct-15	20140129-4608
Pine Ridge		T:928-2200					
Chippers	John J. Peters	C:841-2510	928-2100	Chipper	YES	1-Oct-15	20140129-4608
Pine Ridge		T:928-2200					
Chippers	John J. Peters	C:841-2510	928-2100	Chipper	YES	1-Oct-15	20140129-4608
Pine Ridge		T:928-2200		.,,			
Chippers	John J. Peters	C:841-2510	928-2100	Chipper	YES	1-Oct-15	20140129-4608
Pine Ridge		T:928-2200					
Chippers	John J. Peters	C:841-2510	928-2100	Chipper	YES	1-Oct-15	20140129-4608
Pine Ridge		T:928-2200					
Chippers	John J. Peters	C:841-2510	928-2100	Crawler	YES	1-Oct-15	20140129-4608
Pine Ridge		T:928-2200					
Chippers	John J. Peters	C:841-2510	928-2100	Crawler	YES	1-Oct-15	20140129-4608
Pine Ridge		T:928-2200			-		
Chippers	John J. Peters	C:841-2510	928-2100	Crawler	YES	1-Oct-15	20140129-4608
Pine Ridge		T:928-2200					
Chippers	John J. Peters	C:841-2510	928-2100	Crawler	YES	1-Oct-15	20140129-4608
Pine Ridge		T:928-2200					
Chippers	John J. Peters	C:841-2510	928-2100	Crawler	YES	1-Oct-15	20140129-4608
Pine Ridge		T:928-2200					
Chippers	John J. Peters	C:841-2510	928-2100	Excavator	YES	1-Oct-15	20140129-4608
Pine Ridge		T:928-2200					
Chippers	John J. Peters	C:841-2510	928-2100	Feller Buncher	YES	1-Oct-15	20140129-4608
Pine Ridge		T:928-2200	-				,
Chippers	John J. Peters	C:841-2510	928-2100	Feller Buncher	YES	1-Oct-15	20140129-4608
Pine Ridge		T:928-2200					
Chippers	John J. Peters	C:841-2510	928-2100	Feller Buncher	YES	1-Oct-15	20140129-4608
Pine Ridge		T:928-2200					
Chippers	John J. Peters	C:841-2510	928-2100	Feller Buncher	YES	1-Oct-15	20140129-4608
Pine Ridge		T:928-2200					
Chippers	John J. Peters	C:841-2510	928-2100	Feller Buncher	YES	1-Oct-15	20140129-4608
Pine Ridge		T:928-2200					
Chippers	John J. Peters	C:841-2510	928-2100	Feller Buncher	YES	1-Oct-15	20140129-4608
Pine Ridge		T:928-2200					
Chippers	John J. Peters	C:841-2510	928-2100	Grader	YES	1-Oct-15	20140129-4608
Pine Ridge		T:928-2200	000 0400				
Chippers	John J. Peters	C:841-2510	928-2100	Grader	YES	1-Oct-15	20140129-4608
Pine Ridge		T:928-2200	000 0400	Hogger			
Chippers	John J. Peters	C:841-2510	928-2100	(grinder)	YES	1-Oct-15	20140129-4608
Pine Ridge	 	T:928-2200	000 0400			4 0 1 4 5	
Chippers	John J. Peters	C:841-2510	928-2100	Jeep	YES	1-Oct-15	20140129-4608
Pine Ridge	Jaha I Datasa	T:928-2200	000 0400	l sada-		1	00440400 4000
Chippers	John J. Peters	C:841-2510	928-2100	Loader	YES	1-Oct-15	20140129-4608
Pine Ridge	John I Datass	T:928-2200	020 2400	London	VES	10045	20440400 4000
Chippers	John J. Peters	C:841-2510	928-2100	Loader-Hog	YES	1-Oct-15	20140129-4608
Pine Ridge	John J. Peters	T:928-2200 C:841-2510	020 2400	Loubed	VEC	10045	20140420 4000
Chippers Bine Bidge	JOHN J. FELEIS	T:928-2200	928-2100	Lowbed	YES	1-Oct-15	20140129-4608
Pine Ridge	John J. Peters	C:841-2510	928-2100	Lowbed	VEC	1.004.15	20140120 4600
Chippers Pine Ridge	Joini J. Feleis	T:928-2200	320-2100	FOMDER	YES	1-Oct-15	20140129-4608
Chippers	John J. Peters	C:841-2510	928-2100	Lowbed	YES	1-00-15	201/0120 /608
Pine Ridge	John J. Feleis	T:928-2200	920-2100	Lownen	TES	1-Oct-15	20140129-4608
	John J. Peters	C:841-2510	928-2100	Lowbed	YES	1-001 15	201/0120 4600
Chippers Pine Ridge	Join J. Feleis	T:928-2200	320-2100	LOWDEG	159	1-Oct-15	20140129-4608
Chippers	John J. Peters	C:841-2510	928-2100	Lowbed	YES	1-Oct-15	20140129-4608
Outhher?	Journal of Leters	0.071-2010	320-2100	LOWDER	153	1-00-15	20140123-4000



Pine Ridge		T:928-2200					
Chippers	John J. Peters	C:841-2510	928-2100	Nodwell	YES	1-Oct-15	20140129-4608
Pine Ridge		T:928-2200					
Chippers	John J. Peters	C:841-2510	928-2100	Skidder	YES	1-Oct-15	20140129-4608
Pine Ridge		T:928-2200	,				
Chippers	John J. Peters	C:841-2510	928-2100	Skidder	YES	1-Oct-15	20140129-4608
Pine Ridge		T:928-2200	· · · · · · · · · · · · · · · · · · ·				
Chippers	John J. Peters	C:841-2510	928-2100	Skidder	YES	1-Oct-15	20140129-4608
Pine Ridge		T:928-2200					
Chippers	John J. Peters	C:841-2510	928-2100	Skidder	YES	1-Oct-15	20140129-4608
Pine Ridge		T:928-2200					
Chippers	John J. Peters	C:841-2510	928-2100	Skidder	YES	1-Oct-15	20140129-4608
Pine Ridge		T:928-2200		_			
Chippers	John J. Peters	C:841-2510	928-2100	Skidder	YES	1-Oct-15	20140129-4608
Pine Ridge		T:928-2200					
Chippers	John J. Peters	C:841-2510	928-2100	Skidder	YES	1-Oct-15	20140129-4608
Pine Ridge		T:928-2200				,	
Chippers	John J. Peters	C:841-2510	928-2100	Tractor truck	YES	1-Oct-15	20140129-4608
Pine Ridge	001111 0111 01010	T:928-2200	020 2100			7 000 10	20110120 1000
Chippers	John J. Peters	C:841-2510	928-2100	Tractor truck	YES	1-Oct-15	20140129-4608
Опіррега	DOTAT O. T CLOTS	0.011 2010	780-928-4617	Tradici tradic		1 001 10	20140120 4000
Prairie Wind		T: 928-3115	johnfriesen10@yahoo.				
Traine Wind	John Friesen	C: 841-1000	ca	Winch Truck	YES	1-Feb-16	20141110-SE7779
			780-928-4617				
Prairie Wind		T: 928-3115	johnfriesen10@yahoo.				
	John Friesen	C: 841-1000	ca	Truck	YES	1-Feb-16	20141110-SE7779
Razorback			razorbacklogging@gma	_			
Logging	Ed Wiebe	T: 502-3137	<u>il.com</u>	Excavator	NO		20141205-SE8251
Razorback			razorbacklogging@gma	Rubber Tire		-	
Logging	Ed Wiebe	T: 502-3137	<u>il.com</u>	Back Hoe	NO		20141205-SE8251
Razorback			razorbacklogging@gma				
Logging	Ed Wiebe	T: 502-3137	<u>il.com</u>	Mulchers	NO		20141205-SE8251
Razorback			razorbacklogging@gma				
Logging	Ed Wiebe	T: 502-3137	<u>il.com</u>	Mulchers	NO		20141205-SE8251
						1	
	Brandon Froese	C: 841-2797	reactorservices.bs@gm				
Reactor Services							
	Benny Schmidt	C: 841-6468	<u>ail.com</u>	Skidsteer	YES	30-Aug-16	20150202-SE9554
	<u> </u>	T: 926-4274			10.053		
RKM Contracting	Reg McLean	T: 926-4274 C: 926-1572	926-4403	Gravel pup	YES	30-Aug-16 1-Nov-15	20150202-SE9554 20150121-8563
RKM Contracting	Reg McLean	T: 926-4274 C: 926-1572 T: 926-4274	926-4403	Gravel pup	YES	1-Nov-15	20150121-8563
	<u> </u>	T: 926-4274 C: 926-1572 T: 926-4274 C: 926-1572			10.053		
RKM Contracting	Reg McLean Reg McLean	T: 926-4274 C: 926-1572 T: 926-4274 C: 926-1572 T: 926-4274	926-4403 926-4403	Gravel pup Gravel Truck	YES	1-Nov-15	20150121-8563 20150121-8563
RKM Contracting	Reg McLean	T: 926-4274 C: 926-1572 T: 926-4274 C: 926-1572 T: 926-4274 C: 926-1572	926-4403	Gravel pup	YES	1-Nov-15	20150121-8563
RKM Contracting RKM Contracting RKM Contracting	Reg McLean Reg McLean Reg McLean	T: 926-4274 C: 926-1572 T: 926-4274 C: 926-1572 T: 926-4274 C: 926-1572 T: 926-4274	926-4403 926-4403 926-4403	Gravel pup Gravel Truck Picker	YES YES YES	1-Nov-15 1-Nov-15	20150121-8563 20150121-8563 20150121-8563
RKM Contracting	Reg McLean Reg McLean	T: 926-4274 C: 926-1572 T: 926-4274 C: 926-1572 T: 926-4274 C: 926-1572 T: 926-4274 C: 926-1572	926-4403 926-4403	Gravel pup Gravel Truck	YES	1-Nov-15	20150121-8563 20150121-8563
RKM Contracting RKM Contracting RKM Contracting RKM Contracting	Reg McLean Reg McLean Reg McLean Reg McLean	T: 926-4274 C: 926-1572 T: 926-4274 C: 926-1572 T: 926-4274 C: 926-1572 T: 926-4274 C: 926-1572 T: 926-4274	926-4403 926-4403 926-4403	Gravel pup Gravel Truck Picker Sand Truck	YES YES YES	1-Nov-15 1-Nov-15 1-Nov-15 1-Nov-15	20150121-8563 20150121-8563 20150121-8563 20150121-8563
RKM Contracting RKM Contracting RKM Contracting	Reg McLean Reg McLean Reg McLean	T: 926-4274 C: 926-1572 T: 926-4274 C: 926-1572 T: 926-4274 C: 926-1572 T: 926-4274 C: 926-1572 T: 926-4274 C: 926-1572	926-4403 926-4403 926-4403	Gravel pup Gravel Truck Picker	YES YES YES	1-Nov-15 1-Nov-15	20150121-8563 20150121-8563 20150121-8563
RKM Contracting RKM Contracting RKM Contracting RKM Contracting RKM Contracting	Reg McLean Reg McLean Reg McLean Reg McLean Reg McLean	T: 926-4274 C: 926-1572 T: 926-4274 C: 926-1572 T: 926-4274 C: 926-1572 T: 926-4274 C: 926-1572 T: 926-4274	926-4403 926-4403 926-4403	Gravel pup Gravel Truck Picker Sand Truck Water Truck	YES YES YES	1-Nov-15 1-Nov-15 1-Nov-15 1-Nov-15	20150121-8563 20150121-8563 20150121-8563 20150121-8563
RKM Contracting RKM Contracting RKM Contracting RKM Contracting	Reg McLean Reg McLean Reg McLean Reg McLean	T: 926-4274 C: 926-1572 T: 926-4274 C: 926-1572 T: 926-4274 C: 926-1572 T: 926-4274 C: 926-1572 T: 926-4274 C: 926-1572	926-4403 926-4403 926-4403	Gravel pup Gravel Truck Picker Sand Truck	YES YES YES	1-Nov-15 1-Nov-15 1-Nov-15 1-Nov-15	20150121-8563 20150121-8563 20150121-8563 20150121-8563
RKM Contracting RKM Contracting RKM Contracting RKM Contracting RKM Contracting RKM Contracting	Reg McLean Reg McLean Reg McLean Reg McLean Reg McLean	T: 926-4274 C: 926-1572 T: 926-4274 C: 926-1572 T: 926-4274 C: 926-1572 T: 926-4274 C: 926-1572 T: 926-4274 C: 926-1572 T: 926-4274	926-4403 926-4403 926-4403 926-4403	Gravel pup Gravel Truck Picker Sand Truck Water Truck	YES YES YES YES YES	1-Nov-15 1-Nov-15 1-Nov-15 1-Nov-15	20150121-8563 20150121-8563 20150121-8563 20150121-8563 20150121-8563
RKM Contracting RKM Contracting RKM Contracting RKM Contracting RKM Contracting	Reg McLean Reg McLean Reg McLean Reg McLean Reg McLean	T: 926-4274 C: 926-1572 T: 926-4274 C: 926-1572 T: 926-4274 C: 926-1572 T: 926-4274 C: 926-1572 T: 926-4274 C: 926-1572 T: 926-4274 C: 926-1572	926-4403 926-4403 926-4403 926-4403	Gravel pup Gravel Truck Picker Sand Truck Water Truck	YES YES YES YES YES	1-Nov-15 1-Nov-15 1-Nov-15 1-Nov-15	20150121-8563 20150121-8563 20150121-8563 20150121-8563 20150121-8563
RKM Contracting	Reg McLean Reg McLean Reg McLean Reg McLean Reg McLean Reg McLean	T: 926-4274 C: 926-1572 T: 926-4274 C: 926-1572 T: 926-4274 C: 926-1572 T: 926-4274 C: 926-1572 T: 926-4274 C: 926-1572 T: 926-4274 C: 926-1572 T: 926-4274 C: 926-1572	926-4403 926-4403 926-4403 926-4403 926-4403	Gravel pup Gravel Truck Picker Sand Truck Water Truck Water Truck	YES YES YES YES YES YES	1-Nov-15 1-Nov-15 1-Nov-15 1-Nov-15 1-Nov-15	20150121-8563 20150121-8563 20150121-8563 20150121-8563 20150121-8563 20150121-8563
RKM Contracting RKM Contracting RKM Contracting RKM Contracting RKM Contracting RKM Contracting	Reg McLean Reg McLean Reg McLean Reg McLean Reg McLean Reg McLean	T: 926-4274 C: 926-1572	926-4403 926-4403 926-4403 926-4403 926-4403	Gravel pup Gravel Truck Picker Sand Truck Water Truck Water Truck	YES YES YES YES YES YES	1-Nov-15 1-Nov-15 1-Nov-15 1-Nov-15 1-Nov-15	20150121-8563 20150121-8563 20150121-8563 20150121-8563 20150121-8563 20150121-8563
RKM Contracting	Reg McLean	T: 926-4274 C: 926-1572 T: 926-4274	926-4403 926-4403 926-4403 926-4403 926-4403 926-4403	Gravel pup Gravel Truck Picker Sand Truck Water Truck Water Truck Water Truck	YES YES YES YES YES YES YES	1-Nov-15 1-Nov-15 1-Nov-15 1-Nov-15 1-Nov-15 1-Nov-15	20150121-8563 20150121-8563 20150121-8563 20150121-8563 20150121-8563 20150121-8563 20150121-8563
RKM Contracting	Reg McLean	T: 926-4274 C: 926-1572	926-4403 926-4403 926-4403 926-4403 926-4403 926-4403	Gravel pup Gravel Truck Picker Sand Truck Water Truck Water Truck Water Truck	YES YES YES YES YES YES YES	1-Nov-15 1-Nov-15 1-Nov-15 1-Nov-15 1-Nov-15 1-Nov-15	20150121-8563 20150121-8563 20150121-8563 20150121-8563 20150121-8563 20150121-8563 20150121-8563
RKM Contracting	Reg McLean	T: 926-4274 C: 926-1572 T: 926-4274	926-4403 926-4403 926-4403 926-4403 926-4403 926-4403 926-4403	Gravel pup Gravel Truck Picker Sand Truck Water Truck Water Truck Water Truck Water Truck	YES YES YES YES YES YES YES YES	1-Nov-15 1-Nov-15 1-Nov-15 1-Nov-15 1-Nov-15 1-Nov-15 1-Nov-15	20150121-8563 20150121-8563 20150121-8563 20150121-8563 20150121-8563 20150121-8563 20150121-8563 20150121-8563
RKM Contracting Unity Sand &	Reg McLean	T: 926-4274 C: 926-1572	926-4403 926-4403 926-4403 926-4403 926-4403 926-4403 926-4403	Gravel pup Gravel Truck Picker Sand Truck Water Truck Water Truck Water Truck Water Truck	YES YES YES YES YES YES YES YES	1-Nov-15 1-Nov-15 1-Nov-15 1-Nov-15 1-Nov-15 1-Nov-15 1-Nov-15	20150121-8563 20150121-8563 20150121-8563 20150121-8563 20150121-8563 20150121-8563 20150121-8563 20150121-8563 20150121-8563
RKM Contracting Unity Sand & Gravel	Reg McLean	T: 926-4274 C: 926-1572 T: 928-3379	926-4403 926-4403 926-4403 926-4403 926-4403 926-4403 926-4403 926-4403	Gravel pup Gravel Truck Picker Sand Truck Water Truck Water Truck Water Truck Water Truck Water Truck Water Truck	YES YES YES YES YES YES YES YES YES	1-Nov-15 1-Nov-15 1-Nov-15 1-Nov-15 1-Nov-15 1-Nov-15 1-Nov-15 1-Nov-15	20150121-8563 20150121-8563 20150121-8563 20150121-8563 20150121-8563 20150121-8563 20150121-8563 20150121-8563
RKM Contracting Unity Sand & Gravel Unity Sand &	Reg McLean	T: 926-4274 C: 926-1572 T: 928-3379 C: 841-2603	926-4403 926-4403 926-4403 926-4403 926-4403 926-4403 926-4403 926-4403	Gravel pup Gravel Truck Picker Sand Truck Water Truck Water Truck Water Truck Water Truck Water Truck Water Truck	YES YES YES YES YES YES YES YES YES	1-Nov-15	20150121-8563 20150121-8563 20150121-8563 20150121-8563 20150121-8563 20150121-8563 20150121-8563 20150121-8563 20150121-8563 NO COR/SECOR
RKM Contracting Unity Sand & Gravel Unity Sand & Gravel	Reg McLean And McLean Reg McLean And McLean	T: 926-4274 C: 926-1572 T: 928-3379 C: 841-2603 T: 928-3379	926-4403 926-4403 926-4403 926-4403 926-4403 926-4403 926-4403 926-4403 926-4403	Gravel pup Gravel Truck Picker Sand Truck Water Truck Water Truck Water Truck Water Truck Water Truck Cross Dump	YES	1-Nov-15 1-Nov-15 1-Nov-15 1-Nov-15 1-Nov-15 1-Nov-15 1-Nov-15 1-Nov-15	20150121-8563 20150121-8563 20150121-8563 20150121-8563 20150121-8563 20150121-8563 20150121-8563 20150121-8563 20150121-8563
RKM Contracting Unity Sand & Gravel Unity Sand &	Reg McLean And McLean Reg McLean And McLean	T: 926-4274 C: 926-1572 T: 928-3379 C: 841-2603 T: 928-3379 C: 841-2603	926-4403 926-4403 926-4403 926-4403 926-4403 926-4403 926-4403 926-4403 926-4403	Gravel pup Gravel Truck Picker Sand Truck Water Truck Water Truck Water Truck Water Truck Water Truck Cross Dump	YES	1-Nov-15	20150121-8563 20150121-8563 20150121-8563 20150121-8563 20150121-8563 20150121-8563 20150121-8563 20150121-8563 20150121-8563 NO COR/SECOR
RKM Contracting Unity Sand & Gravel	Reg McLean Areg McLean Reg McLean John Krahn John Krahn	T: 926-4274 C: 926-1572 T: 928-3379 C: 841-2603 T: 928-3379 C: 841-2603 T: 928-3379	926-4403 926-4403 926-4403 926-4403 926-4403 926-4403 926-4403 926-4403 926-4403 928-3447	Gravel pup Gravel Truck Picker Sand Truck Water Truck Water Truck Water Truck Water Truck Cross Dump Cross Dump	YES	1-Nov-15	20150121-8563 20150121-8563 20150121-8563 20150121-8563 20150121-8563 20150121-8563 20150121-8563 20150121-8563 20150121-8563 NO COR/SECOR NO COR/SECOR
RKM Contracting Unity Sand & Gravel	Reg McLean Areg McLean Reg McLean John Krahn John Krahn	T: 926-4274 C: 926-1572 T: 928-3379 C: 841-2603 T: 928-3379 C: 841-2603	926-4403 926-4403 926-4403 926-4403 926-4403 926-4403 926-4403 926-4403 926-4403 928-3447	Gravel pup Gravel Truck Picker Sand Truck Water Truck Water Truck Water Truck Water Truck Cross Dump Cross Dump	YES	1-Nov-15	20150121-8563 20150121-8563 20150121-8563 20150121-8563 20150121-8563 20150121-8563 20150121-8563 20150121-8563 20150121-8563 NO COR/SECOR NO COR/SECOR
RKM Contracting Unity Sand & Gravel	Reg McLean John Krahn John Krahn	T: 926-4274 C: 926-1572 T: 928-3379 C: 841-2603 T: 928-3379 C: 841-2603 T: 928-3379 C: 841-2603 T: 928-3379 C: 841-2603	926-4403 926-4403 926-4403 926-4403 926-4403 926-4403 926-4403 926-4403 926-4403 928-3447 928-3447	Gravel pup Gravel Truck Picker Sand Truck Water Truck Water Truck Water Truck Water Truck Cross Dump Cross Dump Grader	YES	1-Nov-15 18-Sep-15 18-Sep-15	20150121-8563 20150121-8563 20150121-8563 20150121-8563 20150121-8563 20150121-8563 20150121-8563 20150121-8563 20150121-8563 NO COR/SECOR NO COR/SECOR
RKM Contracting Unity Sand & Gravel	Reg McLean John Krahn John Krahn John Krahn	T: 926-4274 C: 926-1572 T: 926-3379 C: 841-2603 T: 928-3379 C: 841-2603 T: 928-3379 C: 841-2603 T: 928-3379	926-4403 926-4403 926-4403 926-4403 926-4403 926-4403 926-4403 926-4403 926-4403 928-3447 928-3447	Gravel pup Gravel Truck Picker Sand Truck Water Truck Water Truck Water Truck Water Truck Cross Dump Cross Dump Grader Pup trailer	YES	1-Nov-15 18-Sep-15 18-Sep-15 18-Sep-15	20150121-8563 20150121-8563 20150121-8563 20150121-8563 20150121-8563 20150121-8563 20150121-8563 20150121-8563 20150121-8563 NO COR/SECOR NO COR/SECOR NO COR/SECOR
RKM Contracting Unity Sand & Gravel	Reg McLean John Krahn John Krahn	T: 926-4274 C: 926-1572 T: 928-3379 C: 841-2603	926-4403 926-4403 926-4403 926-4403 926-4403 926-4403 926-4403 926-4403 926-4403 928-3447 928-3447	Gravel pup Gravel Truck Picker Sand Truck Water Truck Water Truck Water Truck Water Truck Cross Dump Cross Dump Grader	YES	1-Nov-15 18-Sep-15 18-Sep-15	20150121-8563 20150121-8563 20150121-8563 20150121-8563 20150121-8563 20150121-8563 20150121-8563 20150121-8563 20150121-8563 NO COR/SECOR NO COR/SECOR
RKM Contracting Unity Sand & Gravel	Reg McLean John Krahn John Krahn John Krahn	T: 926-4274 C: 926-1572 T: 928-3379 C: 841-2603	926-4403 926-4403 926-4403 926-4403 926-4403 926-4403 926-4403 926-4403 926-4403 928-3447 928-3447	Gravel pup Gravel Truck Picker Sand Truck Water Truck Water Truck Water Truck Water Truck Cross Dump Cross Dump Grader Pup trailer	YES	1-Nov-15 18-Sep-15 18-Sep-15 18-Sep-15	20150121-8563 20150121-8563 20150121-8563 20150121-8563 20150121-8563 20150121-8563 20150121-8563 20150121-8563 20150121-8563 NO COR/SECOR NO COR/SECOR NO COR/SECOR



Unity Sand &		T: 928-3379					
Gravel	John Krahn	C: 841-2603	928-3447	Truck	YES	18-Sep-15	NO COR/SECOR
Wild Wolf		T: 928-3415	delibelia2011@hotmail				
Ventures	Henry Wolfe	C: 841-1270	<u>.ca</u>	Truck	YES	17-Dec-15	NO COR/SECOR
Wild Wolf		T: 928-3415	dellbella2011@hotmail				
Ventures	Henry Wolfe	C: 841-1270	<u>.ca</u>	End Dump	YES	17-Dec-15	NO COR/SECOR

12/10/15



REQUEST FOR DECISION

Meeting: Special Council (Budget) Meeting

Meeting Date: December 21, 2015

Presented By: Ron Pelensky, Director of Community Services and

Operations

Title: Radio Network Agreement – Town of Rainbow Lake

Request

BACKGROUND / PROPOSAL:

During 2015 Mackenzie County implemented a new radio system for our fire departments. This involved obtaining federal radio licenses, obtaining 3 tower leases and new radio equipment.

The Town of Rainbow Lake advised us their radio system for their Fire Departments requires upgrading or replacement as the IDEN system they are using is shutting down at the end of January 2016. Attached is a request from the Town of Rainbow Lake requesting to enter into an agreement to utilize our radio network.

Currently the High Level radio channel serves the Fire Departments in Zama and Fort Vermilion if they are in the High Level rural area. As the channel is used minimally, administration has no issues sharing radio time on the channels required and we are recommending that the access be granted to the Town of Rainbow Lake.

OPTIONS & BENEFITS:

Option 1

Authorize administration to enter into an agreement with the Town of Rainbow Lake to utilize our radio network at no cost to them.

However, if additional equipment is required for the use of Mackenzie County's system, it is recommended that the Town of Rainbow Lake incur all costs.

n	n	ti	0	n	2
$\mathbf{\circ}$	μ	LI	v		_

Accept this report for info	ormation.			
Author:	Reviewed by:	CAO:	JW	

COSTS & SOURCE OF FUNDING:

No	cost	to	Mackenzie	County.	lf	additional	equipmer	nt is	required	for	the	use	0
Ma	ckenz	ie (County's sys	tem, it is	rec	ommended	that the T	own	of Rainbo	w L	ake i	ncur	al
cos	ts.												

SUSTAINABILITY PLA	AN:	:
--------------------	-----	---

- , , , , , , , , , , , , , , , , , ,	4 41			11 1 21
The agreement will	CUINDART THA	andoina	regional	collaboration
THE agreement will	Support the	Uligolilig	regional	Conaboration.

COMMUNICATION:

If approved, administration would advise the Town of Rainbow Lake.

RECOMMENDED ACTION:								
$\overline{\checkmark}$	Simple Majority		Requires 2/3		Requires Unanimous			

That administration be authorized to enter into an agreement with the Town of Rainbow Lake to utilize the current radio network, subject to any additional equipment/set up costs be paid by the Town of Rainbow Lake.

CAO: JW
CAO: _JW

From: Ron Pelensky
To: Jennifer Batt

Subject: FW: Town of Rainbow Lake Emergency Services Radio

Date: December-16-15 4:11:03 PM

Attachments: <u>image001.jpg</u>

From: Dan Fletcher [mailto:dfletcher@rainbowlake.ca]

Sent: December-16-15 10:41 AM

To: Joulia Whittleton

Subject: Town of Rainbow Lake Emergency Services Radio

Good Morning Joulia,

The Town of Rainbow Lake Fire Department currently operates on an iDEN Network that is going to be phased out completely as of January 29th, 2016. Out of necessity, the Town is currently looking at investing in a new option to provide comprehensive radio coverage for our fire department. Based on our prior conversations concerning the radio system utilized by Mackenzie County we are looking at installing a similar system. To that end, the Town of Rainbow Lake is requesting access through agreement with Mackenzie County to your radio network, allowing emergency services for both municipalities to operate under the same umbrella. Please feel free to give me a call if you would like to discuss further or if you require anything further from the Town at this time.

Thanks,

Dan

RainbowLake_colourtiff



Dan Fletcher

CAO Town of Rainbow Lake

<u>dfletcher@rainbowlake.ca</u>
Office: 1-780-956-3934
Cell: 1-780-956-1701



Author: S.Wiebe

REQUEST FOR DECISION

Meeting:	Special Council (Budget) Meeting
Meeting Date:	December 21, 2015
Presented By:	Mark Schonken, Interim Director of Finance
Title:	Budget Amendment - Pressure Sealer Purchase
BACKGROUND / P	ROPOSAL:
decision had been	was put into the budget for the purchase of a new pressure sealer. A made to hold off on purchasing one at that time. In November of sealer broke down and needed to be replaced at the cost of
OPTIONS & BENEF	FITS:
NA	
COSTS & SOURCE	OF FUNDING:
General capital rese	rves.
SUSTAINABILITY F	PLAN:
NA	
COMMUNICATION:	
NA	

____ CAO: ____ JW

Reviewed by:

Author: Reviewed by: CAO:	
That a new capital project be created in 2015 for a pressure sealer with the funds (\$8,500) coming from general capital reserve.	
☐ Simple Majority ☑ Requires 2/3 ☐ Requires Unanimous	
RECOMMENDED ACTION:	



REQUEST FOR DECISION

Meeting: Special Council (Budget) Meeting

Meeting Date: December 21, 2015

Presented By: Ron Pelensky, Director of Community Services and

Operations

Title: Peace Officer Position

BACKGROUND / PROPOSAL:

A request has been made that administration brings forward an estimated revenues and costs for a full time Peace Officer position for Mackenzie County.

Currently Mackenzie County and the Town of Rainbow Lake have an agreement for Peace Officer services within the Hamlet of La Crete. Please see the attached expense sheet that shows \$109,162 payment to the Town of Rainbow Lake for this service over a 12 month period. The agreement with the Town of Rainbow Lake expires May 31st, 2016. To terminate this agreement, a minimum 30 days' notice is required.

The following is the history of fines collected. Please note that it is difficult to delineate between the revenue collected from the Peace Officer and RCMP, as the fees are paid from one source in monthly lump sums.

Revenue:

Year	2011	2012	2013	2014	2015
Revenue	\$ 29,000	\$ 16,000	\$ 15,221	\$ 38,974	\$ 78,656

In addition to this a summary of fines issued by the current Peace Officer over the last 12 months is attached for information.

OPTIONS & BENEFITS:

Administration is projecting an operating budget of \$164,908/ year for a Peace Officer (attached). The Special Constable pay-grid is used as per the Collective Agreement. The estimated budget includes \$20,000 for vehicle capital depreciation cost per year.

Author: Reviewed by: CAO: JW	
------------------------------	--

Administration is recommending that, if a full time Peace Officer is hired, he/she would have an office in La Crete and continue to utilize the County's office staff in High Level to assist. Administration is also recommending the Peace Officer reside outside of the enforcement area of La Crete to reduce the harassments by people he/she enforces (as this historically happened).

Option 1

Continue to utilize the Peace Officer from Rainbow Lake to provide enforcement in the Hamlet of La Crete.

Benefit

- It is easier to adjust the level of service and what their focus is as it is a contract.
- Supporting the Town of Rainbow Lakes Peace Officer program allows them to hire a Special Constable and supply services to the different clients. Ending our agreement may affect their service they provide to their clients like Husky Energy

Option 2

Mackenzie County hires a full time Peace Officer in 2016 and end the contract with Town of Rainbow Lake.

<u>Benefit</u>

 More control over the program/Special Constable and can easily expand the services if needed.

COSTS & SOURCE OF FUNDING:

Currently \$140,000 is budgeted for a Peace Officer. With the change to a Special Constable, an additional \$21,500 would need to be added to the 2016 Operating Budget and an additional \$80,000 will need to be added to the 2016 Capital Budget for a vehicle.

<u>SUST</u>	AIN	<u>ABIL</u>	<u>.ITY</u>	<u>PL</u>	<u> </u>

NA

COMMUNICATION:

If approved, administration would include the additional position in the 2016 Operating & Capital Budget, and advertise for a Special Constable position within Mackenzie County.

Author:	Reviewed by:	CAO:	JW

REC	COMMENDED ACTIO	<u>N:</u>		
	Simple Majority		Requires 2/3	Requires Unanimous
For	discussion.			
Auth	nor:		Reviewed by:	CAO: JW

Peace Officer Revenue

Date	Tickets Written
Dec-14	\$6,217.00
Jan-15	\$8,646.00
Feb-15	\$1,766.00
Mar-15	\$14,928.00
Apr-15	\$4,574.00
May-15	\$6,126.00
Jun-15	\$7,487.00
Jul-15	\$6,421.00
Aug-15	\$4,910.00
Sep-15	\$9,122.00
Oct-15	\$14,351.00
Nov-15	\$4,307.00
	\$88,855.00

Peace Officer Costs September 2014 - August 2015

Date	Hours - Regular	Hours - Overtime	Hours - RL to LC	Hours - Hotel Travel	Regular hrs cost	Overtime hrs cost	Subsistance	Vehicle Travel	Vehicle Patrol	Vehicle Shift End	Hotel costs	TOTAL HOURS	TOTAL COSTS
Sep-14	79.5	18	15	7.5	\$3,199.88	\$1,086.84	\$720.00	\$1,440.00	\$1,500.00	\$750.00	\$825.45	120	\$9,522.17
Oct-14	71.5	16	15	6.5	\$2,877.88	\$966.08	\$640.00	\$1,440.00	\$1,320.00	\$650.00	\$766.07	109	\$8,660.03
Nov-14	71.5	16	15	6.5	\$2,877.88	\$966.08	\$640.00	\$1,440.00	\$1,320.00	\$650.00	\$752.12	109	\$8,646.08
Dec-14	48	12	10	4	\$1,932.00	\$724.56	\$480.00	\$960.00	\$920.00	\$400.00	\$429.60	74	\$5,846.16
Jan-15	114	38	30	10	\$4,588.50	\$2,294.44	\$1,040.00	\$2,880.00	\$2,140.00	\$1,000.00	\$1,396.52	192	\$15,339.46
Feb-15	37	8	10	3	\$1,489.25	\$483.04	\$320.00	\$960.00	\$640.00	\$300.00	\$423.68	58	\$4,615.97
Mar-15	69	20	15	6	\$2,777.25	\$1,207.60	\$640.00	\$1,440.00	\$1,260.00	\$600.00	\$626.67	110	\$8,551.52
Apr-15	106	27	20	10	\$4,266.50	\$1,630.25	\$960.00	\$1,920.00	\$1,880.00	\$1,000.00	\$1,253.38	163	\$12,910.13
May-15	71.5	19	15	6.5	\$2,877.88	\$1,147.22	\$640.00	\$1,440.00	\$1,380.00	\$650.00	\$731.15	112	\$8,866.25
Jun-15	61	21	10	6	\$2,455.25	\$1,267.98	\$560.00	\$960.00	\$1,320.00	\$600.00	\$731.15	98	\$7,894.38
Jul-15	69	16	10	7	\$2,777.25	\$966.08	\$640.00	\$960.00	\$1,360.00	\$700.00	\$731.15	102	\$8,134.48
Aug-15	79.5	26	15	7.5	\$3,199.88	\$1,569.88	\$720.00	\$1,440.00	\$1,660.00	\$750.00	\$835.61	128	\$10,175.37
	877.5	237	180	80.5	\$35,319.40	\$14,310.05	\$8,000.00	\$17,280.00	\$16,700.00	\$8,050.00	\$9,502.55	1375	\$109,162.00

	Comments	2016 Budget
Revenue		
Fines	Estimated 2015 + 5%	\$92,982.75
	TOTAL REVENUE	\$92,982.75
<u>Expenditures</u>		
Wages	CDD/EV/Dava Star // ADD	\$85,349.00
Payroll fees	CPP/EI/Benefits/LAPP	\$19,999.00
Travel & Subsistence	Peace Officer - Misc. Training	\$2,000.00
Membership & Conference fees	Peace Officer Fees/Membership & Conference	\$1,000.00
Freight		\$500.00
Telephone	Peace Officer @ \$100/month x12	\$1,200.00
	Office Phone \$30/month x12	\$360.00
Advertising	Misc postings/notices	\$1,500.00
Subscription & Publishing	Related to Peace Officer	\$500.00
Legal Fees		\$10,000.00
Training & Education	Peace Officer - Misc. Training	\$15,000.00
Office	Office set up slit over 4 years	\$1,000.00
Repair & Maintenance - vehicle	Peace Officer	\$2,500.00
Goods & Supplies	Outerwear - Peace Officer	\$10,000.00
Goods & Supplies	Admin. Supplies - Peace Officer	\$1,000.00
Fuel & Oil	Peace Officer	\$9,000.00
Insurance	Peace Officer Vehicle	\$500.00
Vehicle	Fully outfitted Vehicle costs (\$80,000) spread over 4 years	\$20,000.00
	TOTAL EXPENDITURE	\$181,408.00
	NET TOTAL:	-\$88,425.25



REQUEST FOR DECISION

Meeting: Special Council (Budget) Meeting

Meeting Date: December 21, 2015

Presented By: Fred Wiebe, Manager of Utilities

Title: Rural Water Line and Truckfills Project

BACKGROUND/PROPOSAL

Engineering has begun for the two potable water truck fills to be constructed next year (in Buffalo Head area and near Fort Vermillion). MPE Engineering Ltd. (MPE) is completing the engineering work. The schedule is to have the project tender ready for March 2016. Attached is the proposed alignment of the water pipeline for the Buffalo Head Truckfill. Mackenzie County previously endorsed this route selection.

MPE will be at the January 27 Council meeting to present the completed preliminary engineering. In order to meet the tight schedule a few decisions need to be confirmed now so that the engineering work can continue to move forward.

The exact truckfill location at Buffalo Head has not been solidified and could depend on the reactions of the landowners. There are about three feasible options that utilize the existing developed intersection. Council is requested to confirm the alignment as presented and reaffirm the following:

- Prepare and Tender for the Clearing and Grubbing of areas along the alignment (the water line and truckfills will be a different contract, issued post final engineering and design completion). This is necessary so that geotechnical work and surveying can be completed.
- 2. Approach landowners for easements required.

Most of the proposed line will be constructed within the road allowance right of way. However there is two east-west pieces that will require easements. Land requirements for the booster station and the truckfill site also need to be addressed. Landowners should be approached as soon as possible so that there is time to address any issues or make any changes should they become necessary.

r:	Reviewed by: CAO:
	andowner discussions.
	etermine pro and cons of the possible locations taking into accoun-
3.	pproach potential landowners for the Buffalo Head Truckfill locations and

During December 16 meeting with MPE, a technical memorandum was presented and discussed by administration. The memorandum includes a number of assumption and should be reviewed by council for any major adjustments (please see the attached Technical Memorandum).

At the January 27 Council meeting Council will be asked its opinion on the requirement of open houses, tendering options such as contractor prequalification, truckfill location finalization, and any utility or permitting issues.

OPTIONS & BENEFITS:

Option 1.

Council approve the selected route and allow preliminary engineering to continue as outline above.

Option 2.

Defer the decision until January 27 meeting. This option could potentially push back the March tender date which could mean higher prices or difficultly completing the project within the 2016 calendar year.

COSTS & SOURCE OF FUNDING:

The project has been previously approved and receiving the Building Canada - Small Communities Fund Grant.

COMMUNICATION:

N/A

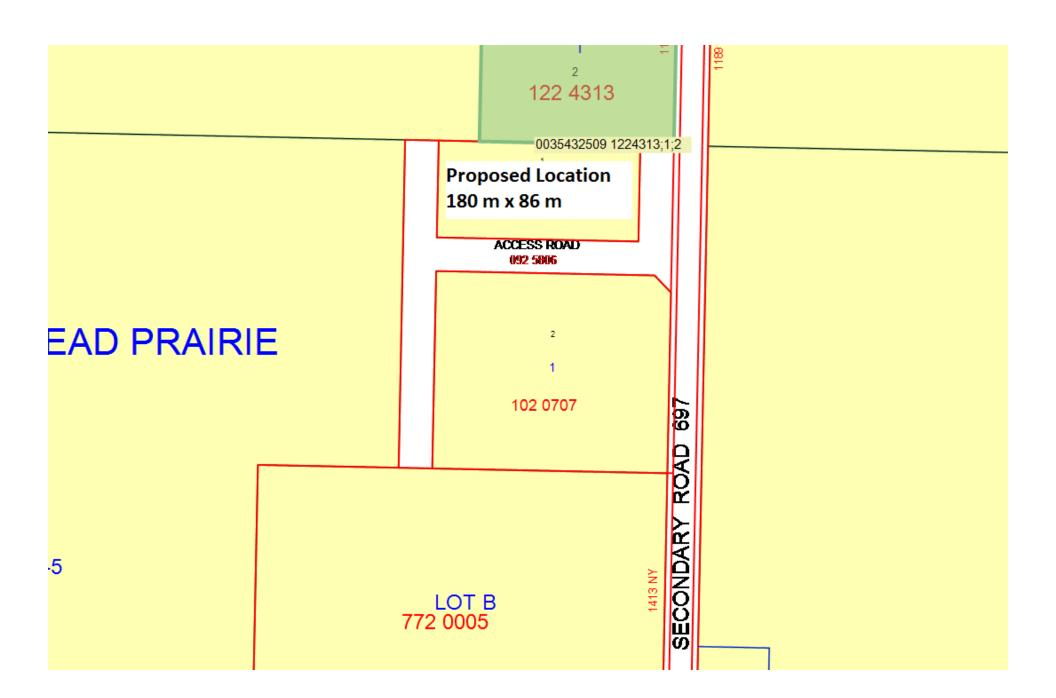
Author:	Reviewed by:	CAO:	

RECOMMENDED ACTION: $\overline{\mathbf{V}}$ Simple Majority Requires 2/3 Requires Unanimous That administration be authorized to proceed as follows: • Direct MPE Engineering to continue its preliminary engineering of the Rural Water Line and Truckfills project; • That the Buffalo Head Truckfill shall be constructed near Buffalo Head as per the attached drawing (parcels 1, 2 or 3) with the waterline constructed along the route presented (Range Road 150); Direct MPE Engineering to proceed with clearing and grubbing tender preparation; • That the landowners be approached for determining the exact location of the Buffalo Head Truckfill and the results of the negotiations be brought to January 27 council meeting.

CAO:

Reviewed by:





#101, 10630-172 Street Edmonton, AB T5S 1H8 Phone: 780-486-2000 Fax: 780-486-9090



TECHNICAL MEMORANDUM

To:	Internal Design Team	From:	Mike Andrews, E.I.T.	
		<u>cc:</u>		
Re:	La Crete Rural Truckfill	Date:	2015/12/14	
File:	N:\5223\082\01\TM01	Pages:	8	
Email	:			

La Crete to Buffalo Head Prairie Truckfill Supply Line

Purpose:

At this point in time it is assumed that the purpose of this truckfill is to supply rural customers for both domestic and farm use. The service area for the truckfill is agricultural, therefore design emphasis is placed on farm use water for spraying crops. The County has expressed interest in a long-term design life for the supply line, ~75 years.

Alignment:

Alignment was determined by the County as "Option 4". Tie-in location is La Crete Sawmills. The supply line then travels East for 1 section, South for 7.5 sections, and then West for 1.25 sections. The line length is ~15.5 kilometres, requires easements for both the East and West portions of the line and truckfill site, crosses one (1) Class D creek and requires two (2) highway crossings. This is the alignment that was modeled.

Demand:

The anticipated demand for this truckfill is highly erratic due to the expected seasonal nature of its use. Farm use water is primarily used from May to September (hereafter referred to as Summer). Data has been collected from the existing truckfill in La Crete. The truckfill has two truckfill arms, one for potable use, and the other for non-potable use. It is expected that the potable arm is for domestic use, while the non-potable arm is for farm use. That being said, it is also expected that some of the potable water may be used for farm use as well. The pertinent data has been summarized below, all data is from 2015.

		Potable Water	Non-Potable Water
Year-to-Date Average Daily Demand	[m³/d]	160	40
Summer Average Daily Demand (ADD)	[m³/d]	190	
Therefore Additional Summe	er Usage is:	30	30
Reported Maximum Daily Demand (MDD)	$[m^3/d]$	510	355
Reported Minimum Daily Demand	[m ³ /d]	0	0
Expected Maximum Day Peak		2.0	6.0
Calculated Maximum Day Peaking Factor	or (MDPF):	3.2	8.9

The assumption in this design is that the truckfill supply line must handle the Summer demand as it is higher than the average demand.

The County has indicated a population in the service area of approximately 3000 and that approximately 70% would use the new rural truckfill. This results in a service population of approximately 2100.

The current total ADD for potable and non-potable water is 260 m³/d. Assuming 30% of the demand will remain at the La Crete truckfill, it can be reasonably assumed that the ADD at the rural truckfill will be approximately 180 m³/d.

Assume a weighted average of the MDPFs and an average maximum day peaking factor (ADPF) of 4.7 can be calculated.

The ADD of 180 m³/d and the ADPF of 4.7 lead to an expected Summer Maximum Day Demand of 846 m³/d. A 0.5% growth rate applied over the expected 75 year life if the truckfill supply line results in a 2090 Summer Maximum Day Demand of 1350 m³/d, once an allowance is added for potential trickle fill connections.

In Summary:

Current La Crete Total Average Day Demand:	260	m³/d.
Percentage of Population diverted to Rural Truckfill:	70	%
Expected Rural Truckfill Total Average Day Demand:	180	m³/d.
Average Maximum Day Peaking Factor:	4.7	
Expected Rural Truckfill Total Maximum Day Demand:	846	m^3/d .
Assumed Growth Rate for Rural Truckfill Use:	0.5	%
Expected 2090 Rural Truckfill Total Maximum Day Demand:	1350	m^3/d .

Therefore the rural truckfill supply line will be designed and modeled to deliver $1350 \text{ m}^3/\text{d}$ with pressures suitable for trickle fill connections.

Model:

Water modeling was completed with Bentley WaterCAD V8i software. Alignment, cadastral and LiDAR data were imported from AutoCAD Civil 3D. The ground profile is attached. The waterline must be able to overcome a 40m tall hill along the alignment. The County reported line pressures at the tie-in location (La Crete Sawmills) of approximately 66 - 68 psi. For the purpose of modeling, the trickle fill demands mentioned above were taken to the truckfill.

The model has been broken down into two (2) scenarios, 2015 and 2090. The pipe material modeled is 200mm HDPE DR11 which has an actual inner diameter of 176.86mm and a Hazen-Williams 'C' Value of 130 in 2015 and 120 in 2090.

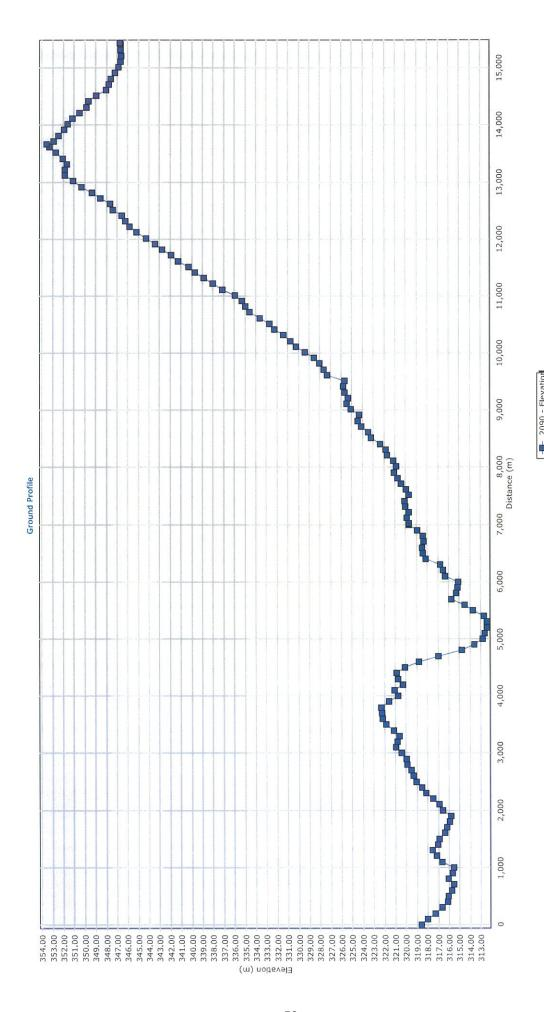
Some results of the model are outlined below:

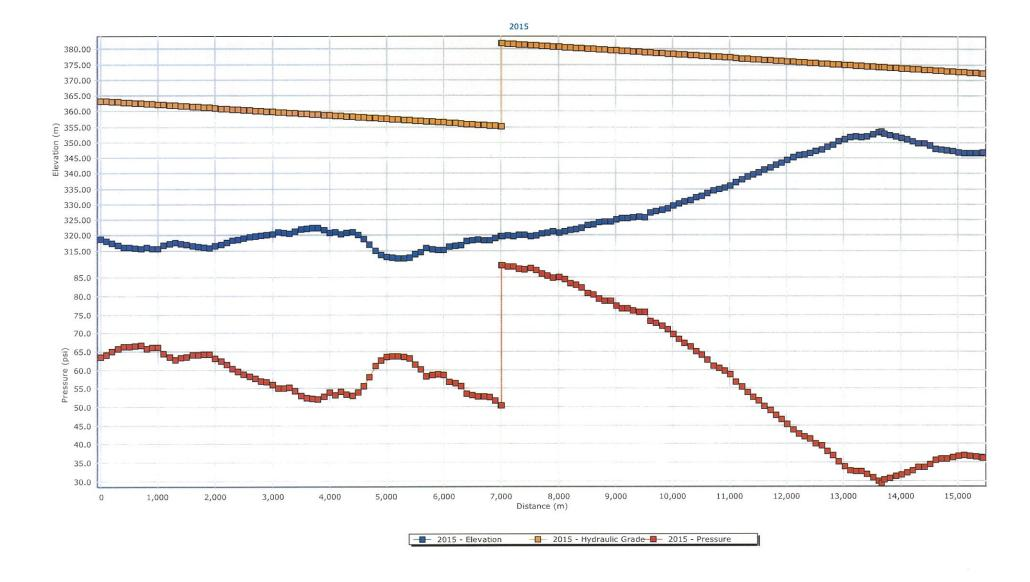
	20	15	20	90
Material Characteristics:	•			
Material	HDPE DR11		HDPE DR11	
Inner Diameter	176.86	mm	176.86	mm
Hazen-Williams 'C'	130		120	
Pressure Rating	160	psi	160	psi
Input Values:				
Demand	850	m³/d	1,350	m³/d
Max Allowable Pressure	160	psi	160	psi
Min Allowable Pressure	30	psi	30	psi
Max Velocity	1.5	m/s	1.5	m/s
Model Results:				
Max Pressure	90	psi	110	psi
Min Pressure	30	psi	30	psi
Velocity	0.4	m/s	0.64	m/s
Booster Station Flow	850	m³/d	1,350	m³/d
Booster Station Head	20	m	40	m

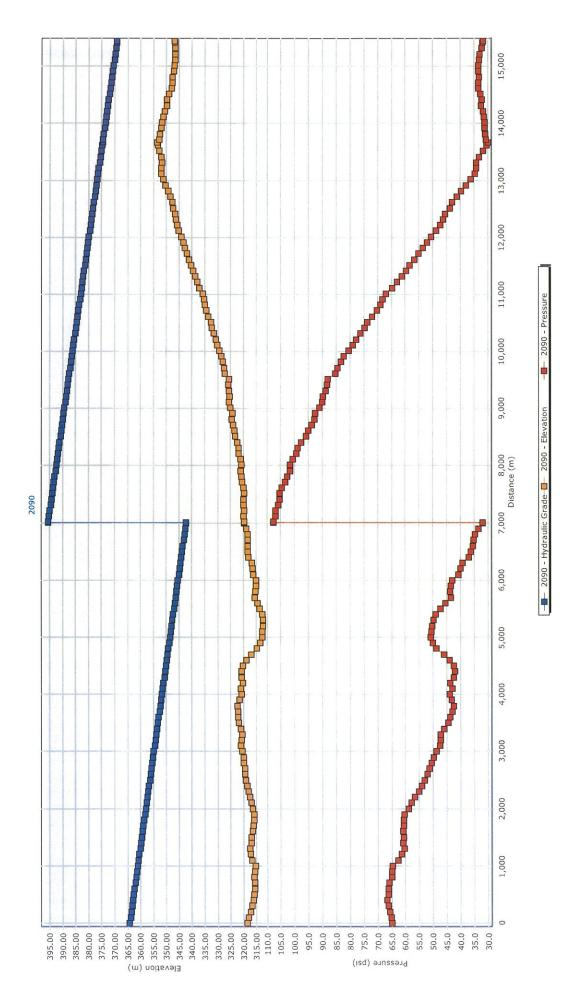
Attached are the hydraulic grade lines for each scenario.

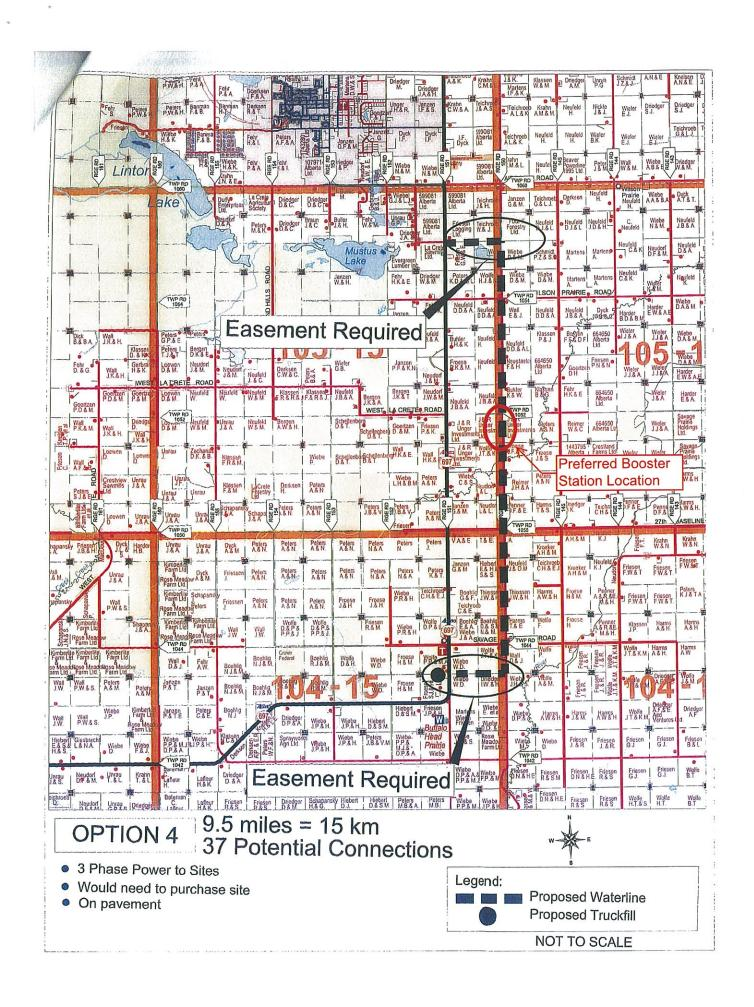
The preferred location for the booster station is approximately 7 km from the tie in location at the intersection of Range Road 150 and Township Road 1052. A map of this location has been attached.

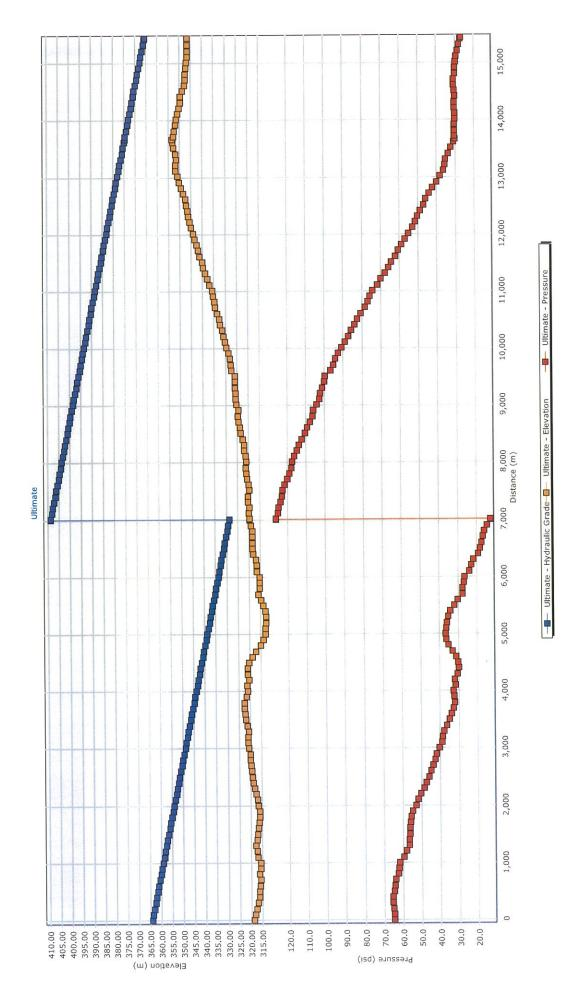
An "Ultimate Capacity" scenario was also modeled. It was determined that the line can handle an additional 400 m³/d while remaining within design parameters, with one exception. The pressure falls below the preferred 30 psi down to 15 psi for approximately 1.5 km upstream of the booster station. The booster pump used for this scenario has a design point of 1,750 m³/d at 60 m TDH. This hydraulic grade line has also been attached.













REQUEST FOR DECISION

Meeting: Special Council (Budget) Meeting

Meeting Date: December 21, 2015

Presented By: Joulia Whittleton, Chief Administrative Officer

Title: 2016 Operating and Capital Budgets

BACKGROUND / PROPOSAL:

S. 242, MGA states:

- 1. Each council must adopt an operating budget for each calendar year.
- 2. A Council may adopt an interim operating budget for part of a calendar year.
- 3. An interim operating budget for a part of a calendar year ceases to have any effect when the operating budget for that calendar year is adopted.

OPTIONS & BENEFITS:

Council reviewed the 2016 drafted operating and capital budgets during October 27, 28, November 30, December 14 meetings. Requests for grants from other organizations are presented for council's review today.

The drafted budget is based on multiple assumptions, and the municipal tax revenue is calculated using an estimated assessment and the rates as specified in 2015 Tax Rate Bylaw.

Option 1:

Approve 2016 Operating and Capital budgets as presented and revised.

Option 2:

Approve an interim 2016 operating budget in the amount of 50% of the 2015 operating budget. A meeting in early January may be required to finalize and approve the 2016 budget.

Author:	Reviewed by:	CA	O:
	,.		<u> </u>

COS	STS & SOURCE OF	FUND	DING:		
NA					
SUS	STAINABILITY PLAN	<u>l:</u>			
NA					
CO	MMUNICATION:				
REC	COMMENDED ACTION	<u> </u>			
	Simple Majority	V	Requires 2/3		Requires Unanimous
That to no	t 2016 operating and on-profit organization	capita s).	al budgets be appr	roved	as presented and revised (grants
Auth	or:		Reviewed by:		CAO:

MACKENZIE COUNTY

2016 Operating & Capital Budget

December 21, 2015 - Special Council Meeting

Contents:

1.	2016 Draft Operating Budget	1
	Operating BudgetNon-TCA	
2.	Cash Flow Requirement	7
3.	2015 Carry Forward ProjectsTCANon-TCA	16
4.	2016 Capital BudgetCapital Project Sheet	26
5.	2016 Municipal Taxes	29
6.	Municipal Reserves	33
7.	Grants to Non-Profit Organizations	35

2016 Draft Operating Budget

2010 Operating Budget	2013 Actual	2014 Actual	2015 Actual	2015 Budget	2016 Budget	\$ Variance Budget	% Budget
OPERATING REVENUES							
100-Taxation	30,860,986	33,718,682	35,026,542	35,153,924	28,061,193	(7,092,731)	-20.18%
990-Over/under tax collections	10,836	(113,435)	-	-	-	-	
124-Frontage Less:	248,706	354,997	198,106	270,471	171,497	(98,974)	-36.59%
747-School requisition	6,222,152	6,306,111	4,978,584	6,535,310	-	(6,535,310)	-100.00%
750-Lodge requisition	392,262	490,719	788,108	783,885	-	(783,885)	-100.00%
Net property taxes 420-Sales of goods and services	24,506,114 372,681	27,163,414 732,370	29,457,956 490,956	28,105,200 623,595	28,232,690 590,395	127,490 (33,200)	-5.32%
421-Sale of water - metered	2,158,058	2,715,197	2,511,059	3,011,440	3,093,285	81,845	2.72%
422-Sale of water - bulk	701,657	870,425	777,372	923,555	910,536	(13,019)	-1.41%
424-Sale of land 510-Penalties on taxes	46,859 240,452	45,956 444,838	1 1,050,318	250,000	- 1,288,413	- 1,038,413	415.37%
510-Penalties on taxes 511-Penalties of AR and utilities	240,452 41,766	444,838 49,657	49,433	40,000	48,000	8,000	20.00%
520-Licenses and permits	22,484	49,296	43,625	32,800	36,000	3,200	9.76%
521-Offsite levy	156,593	112,359	26,844	-	-	-	
522-Municipal reserve revenue 526-Safety code permits	110,066 308,789	60,132 369,776	76,553 310,459	50,000 275,000	50,000 325,000	50,000	0.00% 18.18%
525-Subdivision fees	44,674	55,162	54,512	30,000	35,000	5,000	16.67%
530-Fines	15,221	38,974	67,613	36,000	39,000	3,000	8.33%
531-Safety code fees	12,993	13,952	12,471	10,000	13,000	3,000	30.00%
550-Interest revenue 551-Market value changes	402,125 (24,697)	533,261 (110,574)	468,661 (4,887)	350,000	360,000	10,000	2.86%
560-Rental and lease revenue	107,152	124,928	131,888	77,831	80,455	2,624	3.37%
570-Insurance proceeds	16,236	25,603	-	-	-	-	
592-Well drilling revenue	147,804	103,826 165,028	11,114	50,000 159,000	20,000 143,500	(30,000) (15,500)	-60.00% -9.75%
597-Other revenue 598-Community aggregate levy	282,095 97,889	92,623	65,616 13,390	75,000	70,000	(5,000)	-9.75% -6.67%
630-Sale of non-TCA equipment	-	76,982	7,746	-	-	-	0.0770
790-Tradeshow Revenues	1,475	25,016	25,580	23,425	26,500	3,075	13.13%
840-Provincial grants 890-Gain (Loss) Penny Rounding	1,821,615 0	1,867,856 0	1,637,975 2	1,336,002	1,302,914	(33,088)	-2.48%
990-Over/under tax collections	Ü	O	2	_	-	_	
TOTAL REVENUE	31,590,099	35,626,056	37,286,257	35,458,848	36,664,688	1,205,840	
OPERATING EXPENSES							
110-Wages and salaries	5,645,161 1,017,599	5,810,098 1,107,369	5,389,108	6,630,578	7,022,922	392,344	5.92%
132-Benefits 136-WCB contributions	63,138	39,501	1,140,163 31,079	1,414,901 38,833	1,504,381 42,965	89,480 4,132	6.32% 10.64%
142-Recruiting	-	10,306	12,848	20,000	20,000	-	0.00%
150-Isolation cost	43,798	66,438	59,846	78,000	78,000	-	0.00%
151-Honoraria	515,230	571,863	368,096	602,250	635,700	33,450	5.55%
211-Travel and subsistence 212-Promotional expense	317,291 102,704	288,543 100,672	208,088 58,981	396,920 82,500	401,635 82,500	4,715 -	1.19% 0.00%
214-Memberships & conference fees	78,290	99,553	93,554	137,618	143,321	5,703	4.14%
215-Freight	111,899	117,871	66,379	134,640	121,460	(13,180)	-9.79%
216-Postage 217-Telephone	44,113 140,050	52,064 128,213	34,156 96,507	45,800 131,454	43,150 123,640	(2,650) (7,814)	-5.79% -5.94%
221-Advertising	40,296	43,806	29,385	63,850	63,220	(630)	-0.99%
223-Subscriptions and publications	6,227	7,254	6,006	12,245	12,738	493	4.03%
231-Audit fee	64,125	116,650	53,450	72,000	76,000	4,000	5.56%
232-Legal fee 233-Engineering consulting	75,108 99,267	50,814 122,247	2,944 134,517	73,000 256,500	60,500 166,000	(12,500) (90,500)	-17.12% -35.28%
235-Professional fee	1,420,980	1,535,390	1,291,146	1,711,364	1,852,014	140,650	8.22%
236-Enhanced policing fee	257,812	265,408	76,600	297,200	297,200	-	0.00%
239-Training and education	53,303	157,583	74,758	165,273	159,329	(5,944)	-3.60%
242-Computer programming 251-Repair & maintenance - bridges	47,267 35,702	78,337 26,536	60,069 198,183	98,428 838,500	108,681 602,000	10,253 (236,500)	10.42% -28.21%
252-Repair & maintenance - bildings	134,594	150,824	85,472	158,320	195,820	37,500	23.69%
253-Repair & maintenance - equipment	332,207	339,438	304,424	379,870	369,800	(10,070)	-2.65%
255-Repair & maintenance - vehicles	67,877 182,425	79,638 144,000	53,486 80.314	85,800 150,840	81,900 150,840	(3,900)	-4.55% 0.00%
258-Contract graders 259-Repair & maintenance - structural	182,425 1,543,400	144,000 1,636,879	89,314 1,024,823	150,840 1,790,370	150,840 1,543,193	- (247,177)	-13.81%
261-lce bridge construction	144,054	79,564	66,484	120,000	120,000	-	0.00%
262-Rental - building and land	23,442	30,085	28,745	32,210	29,812	(2,398)	-7.44%
263-Rental - vehicle and equipment	55,572	56,286	44,484	60,045	81,695	21,650	36.06%

2016 Operating Budget							
	2013	2014	2015	2015	2016	\$ Variance	%
	Actual	Actual	Actual	Budget	Budget	Budget	Budget
266-Communications	73,018	93,611	87,571	109,892	117,638	7,746	7.05%
271-Licenses and permits	10,171	4,118	404	8,300	8,568	268	3.23%
272-Damage claims	27,916	285	(10,755)	5,000	5,000	-	0.00%
273-Taxes	817		-	1,000	-	(1,000)	-100.00%
274-Insurance	271,727	279,950	-	298,960	298,960	-	0.00%
342-Assessor fees	261,782	260,117	195,225	263,000	263,000	-	0.00%
290-Election cost	14,282	-	-	5,000	5,000	-	0.00%
511-Goods and supplies	761,848	786,446	535,257	893,803	902,094	8,291	0.93%
521-Fuel and oil	944,698	920,643	788,861	905,350	1,017,070	111,720	12.34%
531-Chemicals and salt 532-Dust control	233,128 458,750	204,158 698,227	190,270 581,330	319,100 694,018	328,700 728,405	9,600 34,387	3.01% 4.95%
533-Grader blades	119,161	123,534	111,104	137,500	137,500	34,367	0.00%
534-Gravel (apply; supply and apply)	806,073	2,767,176	1,235,652	2,369,955	1,384,878	(985,077)	-41.57%
535-Gravel reclamation cost	26,529	132,375	-	-	-	-	
543-Natural gas	106,154	132,863	62,771	122,966	113,877	(9,089)	-7.39%
544-Electrical power	692,901	597,395	512,302	846,392	679,037	(167,355)	-19.77%
710-Grants to local governments	1,786,210	1,711,647	1,683,969	2,317,400	1,805,000	(512,400)	-22.11%
735-Grants to other organizations	1,745,667	2,020,465	1,762,703	1,903,012	1,886,012	(17,000)	-0.89%
810-Interest and service charges	17,864	39,831	24,303	36,000	27,000	(9,000)	-25.00%
831-Interest - long term debt	396,045	687,927	358,377	621,195	598,494	(22,701)	-3.65%
921-Bad debt expense 922-Tax cancellation/write-off	(3,301) 32,222	2,696 1,402,310	3,686	4,500 50,000	3,800 1,502,106	(700) 1,452,106	-15.56% 2904.21%
992-Cost of land sold	25,486	19,557	3,000	50,000	1,502,100	1,432,100	2704.21/0
993-NBV value of disposed TCA	7,000	771,676	_	315,993	_	(315,993)	-100.00%
994-Change in inventory	250,883	(779,765)	-	1,197,655	580,324	(617,331)	-51.54%
995-Depreciation of TCA	7,213,241	8,252,150	-	8,938,929	9,169,166	230,237	2.58%
TOTAL	28,943,205	34,442,622	19,306,124	38,444,229	37,752,045	(692,184)	
Non-TCA projects	592,124	379,279	886,298	2,094,122	769,850	(1,324,272)	-63.24%
TOTAL EXPENSES	29,535,330	34,821,901	20,192,423	40,538,351	38,521,895	(2,016,456)	
EXCESS (DEFICIENCY)	2,054,769	804,155	17,093,834	(5,079,503)	(1,857,207)	3,222,296	
OTHER							
OTHER 840-Provincial transfers for capital	4,954,981	8,481,362	4,646,637	14,231,923		(14,231,923)	-100.00%
575-Contributed TCA	150,000	1,401,131	4,040,037	298,800	-	(298,800)	-100.00%
597-Other capital revenue	57,455	-	17,237	330,000	_	(330,000)	-100.00%
630-Proceeds of sold TCA asset	1,523	553,000	525,481	525,403	-	(525,403)	-100.00%
	5,163,959	10,435,493	5,189,355	15,386,126	-	(15,386,126)	
EXCESS (DEFICIENCY) - PS MODEL	7,218,728	11,239,648	22,283,189	10,306,623	(1,857,207)	(12,163,830)	
· · · ·					• • • • • • • • • • • • • • • • • • • •	,	
CONVERT TO LG INCOME STATEMENT							
Remove non-cash transactions						4	
993-NBV value of disposed TCA	7,000	771,676	-	315,993	-	(315,993)	-100.00%
994-Change in inventory	250,883	(779,765)	-	1,197,655	580,324	(617,331)	-51.54%
995-Amortization of TCA Remove TCA revenues	7,213,241	8,252,150	-	8,938,929	9,169,166	230,237	2.58%
Total of OTHER per above	(5,163,959)	(10,435,493)	(5,189,355)	(15,386,126)	-	- 15,386,126	
Add LTD principle paid	(3,103,737)	(10,433,473)	(3,107,333)	(13,300,120)	<u>-</u>	13,300,120	
832-Principle Payments	1,826,572	2,090,929	1,056,119	1,669,369	1,659,239	(10,130)	-0.61%
LG model TF to/from reserves	,,-	,	,	, ,	-	-	
920-Contribution from Capital Reserve	(353,085)	(3,832)	-	-	-	-	
930-Contribution from Operating Reserve	-	(1,605,110)	-	(2,173,676)	-	2,173,676	
940-Contribution from Capital Reserve	-	(7,764)	-	(509,645)	-	509,645	
762-Contribution to Capital	3,583,050	2,112,492	-	4,152,026	-	(4,152,026)	
763-Contribution to Capital Reserves	2,889,832	3,678,692	-	1,735,000	2,973,308	1,238,308	71.37%
764-Contribution to Operating Reserves	1,579,524	2,732,808	-	500,000	20,000	(480,000)	-96.00%
EXCESS (DEFICIENCY) - LG MODEL	0	50,001	16,037,715	-	3,239,736	3,239,736	

	2013 Actual	2014 Actual	2015 Actual	2015 Budget	2016 Budget	\$ Variance	% Variance
OPERATIONAL REVENUES							
Property taxes	31,120,528	33,960,244	35,224,649	35,424,395	28,232,690	(7,191,705)	-20.30%
School requisitions	6,222,152	6,306,111	4,978,584	6,535,310		(6,535,310)	-100.00%
Lodge requisitions	392,262	490,719	788,108	783,885		(783,885)	-100.00%
Net property taxes	24,506,114	27,163,414	29,457,956	28,105,200	28,232,690	127,490	
User fees and sales of goods	3,232,396	4,317,992	3,779,386	4,558,590	4,594,216	35,626	0.78%
Government transfers	1,821,615	1,867,856	1,637,975	1,336,002	1,302,914	(33,088)	-2.48%
Investment income (operating)	377,428	422,686	463,775	350,000	360,000	10,000	2.86%
Penalties and costs on taxes	240,452	444,838	1,050,318	250,000	1,288,413	1,038,413	415.37%
Licenses, permits and fines	404,159	527,160	488,680	383,800	448,000	64,200	16.73%
Rentals	107,152	124,928	131,888	77,831	80,455	2,624	3.37%
Insurance proceeds	16,236	25,603	-	-	-		
Development levies	156,593	112,359	26,844	-	-		
Muncipal reserve revenue	110,066	60,132	76,553	50,000	50,000	-	0.00%
Sale of non-TCA equipment	- (47.000	76,982	7,746	-	-	(00.105)	44.050/
Other	617,888	482,106	165,135	347,425	308,000	(39,425)	-11.35%
Total operating revenues	31,590,099	35,626,056	37,286,257	35,458,848	36,664,688	1,205,840	
OPERATIONAL EXPENSES							
Legislative	617,724	616,185	427,144	781,734	796,640	14,906	1.91%
Administration	3,325,795	4,502,402	2,668,857	4,059,751	5,576,586	1,516,835	37.36%
Grants to other governments	1,786,210	1,711,647	1,683,969	2,317,400	1,805,000	(512,400)	-22.11%
Protective services	1,264,879	1,608,343	890,630	1,808,679	1,852,893	44,214	2.44%
Transportation	12,941,082	16,084,363	7,509,911	18,918,919	17,240,351	(1,678,568)	-8.87%
Water, sewer, solid waste disposal	4,557,490	4,846,137	1,997,983	4,888,386	4,956,365	67,979	1.39%
Public health and welfare (FCSS)	611,618	693,797	619,899	699,841	698,341	(1,500)	-0.21%
Planning, development	943,560	1,054,417	881,363	1,116,749	1,281,641	164,892	14.77%
Agriculture and Veterinary	1,132,801	1,315,747	1,142,676	1,652,736	1,343,002	(309,734)	-18.74%
Recreation and culture	1,762,047	2,009,584	1,483,692	2,200,034	2,201,226	1,192	0.05%
Non-TCA projects	592,124	379,279	886,298	2,094,122	769,850	(1,324,272)	-63.24%
Total operating expenses	29,535,330	34,821,901	20,192,423	40,538,351	38,521,895	(2,016,456)	
Excess (deficiency) before other	2,054,769	804,155	17,093,834	(5,079,503)	(1,857,207)	3,222,296	
CAPITAL REVENUES							
Government transfers for capital	4,954,981	8,481,362	4,646,637	14,231,923	-	(14,231,923)	-100.00%
Other revenue for capital	207,455	1,401,131	17,237	628,800	-	(628,800)	-100.00%
Proceeds from sale of TCA assets	1,523	553,000	525,481	525,403	-	(525,403)	-100.00%
	5,163,959	10,435,493	5,189,355	15,386,126	-	(15,386,126)	
EXCESS (DEFICIENCY) - PSAB Model	7,218,728	11,239,648	22,283,189	10,306,623	(1,857,207)	(12,163,830)	
Convert to local government model							
Remove non-cash transactions	7,471,124	8,244,062	-	10,452,577	9,749,490	(703,087)	-6.73%
Remove revenue for capital projects	(5,163,959)	(10,435,493)	(5,189,355)	(15,386,126)	-	15,386,126	-100.00%
Long term debt principal	1,826,572	2,090,929	1,056,119	1,669,369	1,659,239	(10,130)	-0.61%
Transfers to/from reserves or for capital	7,699,321	6,907,287	<u> </u>	3,703,705	2,993,308	(710,397)	-19.18%
EXCESS (DEFICIENCY) - LG Model	-	50,001	16,037,715	-	3,239,736	3,239,736	

MACKENZIE COUNTY

Non-TCA Projects 2016
(1 - Maintain service, 2 - Maintain but can wait 1 year, 3 - Increase service, 4 - Political)

	Increase service, 4 - Political)								
				External			l Funding		
Rating	Project Descrip	tion	2016 project cost	Other Grant	Municipal levy	Restricted Surplus (previous years)	RS-type	Debenture	NOTES
	Administration Department								
1	LC - Meeting Room Furniture		6,100						
1	Information Technology budget		62,900				•		
1	Server Backup Infrastructure Upgra	de	15,000						
		Total department 12	84,000	-	-	-	-	-	
	Fire Department								
1	FV - 5" Piston Intake Valves (Pumpe	er Truck)	5,500						
1	LC - 5" Piston Intake Valves (Pumpe	er Truck)	5,500				•		
2	LC - Special Rescue Equipment		13,500						Motion 15-12-95
		Total department 23	24,500	-	-	-	-	-	
	Transportation Department								
1	ZA - Aspen Drive Ditch Repair		60,000						
1	Main Street Repair - LC		50,000				•		
1	Zama Road LOC		100,000						Motion 15-12-95
		Total department 32	210,000	-	-	-		-	
	Airport Department								
1	Airport Master Plan		75,000						
	,	Total department 33	75,000	-	-	-	-	-	
	Water Treatment & Distribution Dep	artment							
	FV - Filter Media Replacement	artinent	32,400						
			32,700						
	IFV Chemical Plimb Reblacement		5,000						
1	FV - Fyhaust Thimbles		5,000 20,000						
	FV - Exhaust Thimbles		20,000						
1	FV - Exhaust Thimbles LC - Exhaust Thimbles		20,000 20,000						
1	FV - Exhaust Thimbles	Total department 41	20,000		-	-	-	-	
1	FV - Exhaust Thimbles LC - Exhaust Thimbles ZA - Exhaust Thimbles	Total department 41	20,000 20,000 20,000		-	-	-	-	
1	FV - Exhaust Thimbles LC - Exhaust Thimbles	Total department 41	20,000 20,000 20,000		-	-	-	-	
1	FV - Exhaust Thimbles LC - Exhaust Thimbles ZA - Exhaust Thimbles Sewer Disposal Department	Total department 41 Total department 42	20,000 20,000 20,000 97,400		-	-	-	-	
1	FV - Exhaust Thimbles LC - Exhaust Thimbles ZA - Exhaust Thimbles Sewer Disposal Department FV - Lagoon Desludge	Total department 42	20,000 20,000 20,000 97,400	-					
1 1	FV - Exhaust Thimbles LC - Exhaust Thimbles ZA - Exhaust Thimbles Sewer Disposal Department FV - Lagoon Desludge Planning & Development Department	Total department 42	20,000 20,000 20,000 97,400 70,250	-					
1 1	FV - Exhaust Thimbles LC - Exhaust Thimbles ZA - Exhaust Thimbles Sewer Disposal Department FV - Lagoon Desludge Planning & Development Department Land Use Bylaw Update	Total department 42	20,000 20,000 20,000 97,400 70,250 70,250	- 50,000					
1 1	FV - Exhaust Thimbles LC - Exhaust Thimbles ZA - Exhaust Thimbles Sewer Disposal Department FV - Lagoon Desludge Planning & Development Department	Total department 42	20,000 20,000 20,000 97,400 70,250	- 50,000					
1 1	FV - Exhaust Thimbles LC - Exhaust Thimbles ZA - Exhaust Thimbles Sewer Disposal Department FV - Lagoon Desludge Planning & Development Department Land Use Bylaw Update Hamlet Orthophotos	Total department 42	20,000 20,000 20,000 97,400 70,250 70,250 100,000 33,000	- 50,000	-	-	-	-	
1 1 1 1 1	FV - Exhaust Thimbles LC - Exhaust Thimbles ZA - Exhaust Thimbles Sewer Disposal Department FV - Lagoon Desludge Planning & Development Department Land Use Bylaw Update	Total department 42	20,000 20,000 20,000 97,400 70,250 70,250 100,000 33,000	- 50,000	-	-	-	-	

(1 - Maintain service, 2 - Maintain but can wait 1 year, 3 - Increase service, 4 - Political)

	increase service, 4 - 1 Oillicar)		External		Interna	l Funding		
Rating	Project Description	2016 project cost	Other Grant	Municipal levy	Restricted Surplus (previous years)	RS-type	Debenture	NOTES
	Total department 72	15,000	-	-	=	-	-	
		•						
	TOTAL 2016 Non-Capital Projects	709,150	50,000	-	-	-	-	-

Cash Flow Requirement

2016 Budget December 21, 2015

Cash Flow Requirement:

The Cash Flow Requirement schedule summarizes all of the County's cash requirements for the 2016 year, including operating, capital, borrowing, and municipal reserve transactions.

For this presentation of the operating budget draft, this schedule includes only the following financial objectives:

- cash flow needs for the draft operating budget, including the projected operating costs offset by estimated operating revenues;
- capital debt interest expense and principal repayments; and,
- annual transfers to municipal reserves as mandated by Council.

One of the key figures in this schedule is the amount of revenue that will be required to be raised by municipal levy, or property taxes, in order to fund the County's operating expenses.

	2015 Budget	% change	2016 Budget	
Operating Cash Requirements: Operating Cost (excluding non-cash items and capital debt interest expense)	27,328,457	0%	27,404,061	Schedule A-2
Non-TCA - Rating 1 (Maintain current level)	2,094,123	-67%	695,650	
Non-TCA - Rating 2 (Maintain, but can wait 1 year)			13,500	_
Non-TCA - Carry Forward			60,700	Carry Forward
Non-TCA revenue - Fees				
Less: Other Operating Revenue (excluding municipal tax levy)	(7,624,119)	13%	(8,603,495)	Schedule A-1
Anticipated draw from prior year accumulated surplus - restricted (for Non-TCA projects)	(1,031,910)	-100%		(1)
Anticipated draw from prior year accumulated surplus - restricted (for operating purposes)	(53,000)			(1)
Tax levy for operations	20,713,551	_	19,570,416	21,828,150
Capital Cash Requirements: Capital costs - New Projects	30,064,272	-81%	4,472,496	_
Capital costs - Carry Forward			1,135,700	Carry Forward
Capital debt interest	621,194	-4%	598,495	Schedule E
Capital debt principal	1,669,369	-1%	1,659,239	Schedule E
Less:				_
Capital revenue - grants	(14,231,923)	-76%	(3,428,697)	Schedule B
Other capital revenue (community, developers' contributions; contributed assets)	(628,800)	-100%		_
Proceeds on disposal of assets	(525,403)	-6%	(492,932)	Schedule D
Insurance Proceeds			(114,475)	_
Proceeds from new debentures	(4,586,412)	-100%		Schedule E
Contribution (from)/to prior year accumulated surplus	(7,496,119)	-93%	(516,000)	(2)
Tax levy for capital	4,886,178	-32%	3,313,826	•
Minimum Tax Levy Required	25,599,729	-11%	22,884,242	
Municipal Tax Revenue	(27,834,729)	_	(28,061,193)	_
(Surplus)/Deficit	(2,235,000)	_	(5,176,951)]
Future Financial Plans:				- (2,183,643)
Contributions to Reserves	2,235,000	_	2,993,308	Schedule C
Tax levy for future financial plans	2,235,000	34%	2,993,308	(3)
Total Tax Levy	27,834,729	-7%	25,877,550	\$27,264,108
Net budgeted cash draw on accumulated surplus accounts	(6,346,029)	-139% -	2,477,308	(1) + (2) + (3)
OTHER:				
Restricted surplus (reserves), beginning of year	22,066,910	_	15,533,501	•
Restricted surplus (reserves), ending of year, budget approved on April 29, 2015	15,720,881	_	18,010,809	•
Changes in restricted surplus (reserves) per Motions	187,380	=	-	•
Restricted surplus (reserves), ending of year, revised	15,533,501	-	18,010,809	
Total budgeted operating and capital costs (excluding non-cash items)	61,777,415		34,843,441	-

Note 1: 2016 projected municipal tax revenue is \$28,061,193. This calculation is based on 2015 Tax Rate Bylaw.

	Legislative and Administration	Protective Services	Transportation and Airport	Utilities	Planning & Development	Agricultural & Veterinary	Recreation & Cultural	2016			
	11 + 12	23 + 25 + 26	32 + 33	41 + 42 + 43	61 + 66	63 + 64	51+71+72+ 73+74	Budget			
								6.00			
Schedule A-1: Operating Revenues (excluding municipal taxe	es, and excluding :	school and loo	<u>dge requisitions)</u>								
Sale of Goods & Services	33,000	125,000	105,000	4,140,651	118,000	2,835	69,730	4,594,216			
Interest Revenue	360,000	-	-	-	-	-	-	360,000			
Provincial Grants - operating	-	40,000	730,873	-	50,000	183,359	298,682	1,302,914			
Other Revenue including frontage	1,412,647	57,427	298,439	79,394	458,000	40,458	-	2,346,365			
TOTAL REVENUE	1,805,647	222,427	1,134,312	4,220,045	626,000	226,652	368,412	8,603,495			
Schedule A-2: General Operating Expenses (excluding school and lodge requisitions, and excluding debenture principal payments)											
Schedule A-2: General Operating Expenses (excluding school	i and lodge requis	itions, and exc	<u>ciuaing aebentui</u>	<u>e principai pa</u>	<u>yments)</u>						
Wages & Salaries, Benefits, WCB, Recruiting, Honorariums	2,778,446	446,406	3,451,570	1,116,377	845,938	261,804	383,427	9,283,968			
Contracted and General Services	1,435,913	956,539	2,618,313	1,202,623	415,600	718,548	257,078	7,604,614			
Materials & Supplies, Fuel & Oil, Chemicals & Salt	126,850	245,019	4,172,437	376,965	17,000	79,650	61,050	5,078,971			
Utilities (Gas, Power)	108,206	24,603	304,030	356,075	-	-	-	792,914			
Grants to local governments	1,800,000	5,000	-	-	-	-	-	1,805,000			
Grants to other organizations	-	-	-	-	-	133,000	1,753,012	1,886,012			
Capital debt interest	49,168	-	399,001	150,325	-	-	-	598,494			
Net Book Value of disposed TCA	-	-	-	-	-	-	-	-			
Amortization	350,237	173,826	6,295,000	1,752,000	3,103	150,000	445,000	9,169,166			
Other	1,529,406	1,500		2,000				1,532,906			
TOTAL OPERATING EXPENSES	8,178,226	1,852,893	17,240,351	4,956,365	1,281,641	1,343,002	2,899,567	37,752,045			
	3,3,223	.,002,070	. , , ,	.,,,,,,,,,	.,_0.,,	.,0.0,002	2,077,007	07770270.0			
Non-TCA projects	84,000	39,500	325,700	167,650	138,000	-	15,000	769,850			
TOTAL EXPENSES	8,262,226	1,892,393	17,566,051	5,124,015	1,419,641	1,343,002	2,914,567	38,521,895			
Less:											
Non-cash items included in the above:											
Estimated gravel inventory change at Year End 2014	-	-	580,324	-	-	-	-	580,324			
Net Book Value of disposed TCA	-	-	· -	-	-	-	-	-			
Amortization	350,237	173,826	6,295,000	1,752,000	3,103	150,000	445,000	9,169,166			
Capital debt interest	49,168	<u>-</u>	399,001	150,325	<u>-</u> -		<u>-</u>	598,494			
Total operational expenses excluding non-cash items and	7,778,821	1,679,067	9,966,026	3,054,040	1,278,538	1,193,002	2,454,567	27,404,061			
capital debt interest	7,770,021	1,077,007	7,700,020	3,037,040	1,270,330	1,175,002	2,737,307	21,707,001			

	Grant funding deferred from prior year	New 2016 Funding	Total Capital Grant Revenue
Provincial Capital Grants - FGTF		557,412	557,412
Provincial Capital Grants - MSI (Capital)		2,871,285	2,871,285
Other		-	-
Total Capital Revenues	-	3,428,697	3,428,697

Operating Grant Revenues

	Grant funding deferred from prior year	New 2016 Funding	Total Operating Grant Revenue
Basic Municipal Transportation Grant		608,694	608,694
FCSS Grant		298,682	298,682
ASB Grant		183,359	183,359
MSI		122,179	122,179
Fire Smart - Land Use Bylaw		50,000	50,000
Fire Smart - Fort Vermilion		20,000	20,000
Fire Smart - La Crete		20,000	20,000
Other			-
Total Capital Revenues	-	1,302,914	1,302,914

Mackenzie County 2016 Budget Contributions to Reserves

Schedule C

Reserves	Minimal contribution	Comments
Roads	500,000	Reserve Policy #4
Vehicle & Equipment	250,000	Reserve Policy #6
Emergency Service	200,000	Reserve Policy #7
Recreation and Parks	50,000	Reserve Policy #8
Drainage	250,000	Reserve Policy #9
Non-profit Organizations	20,000	Reserve Policy #15
Water	923,308	Reserve Policy #18
Emergency - Fort Vermilion Fire Department	225,000	Annual \$225,000 transfer, upto \$675,000
Emergency - La Crete Tompkins	125,000	Annual \$125,000 transfer, upto \$375,000
Drainage	100,000	\$100,000 reduction of operating repair & maintenance
Recreation Boards - Capital	350,000	\$200,000 for two ice plants replacements and \$150,000 for LC ice plant room (chiller) replacement

Total 2,993,308

Unit#	Dpt.	Year	Description of Assets	Historical Cost	Net Book Value on Jan 1, 2016	Estimated Selling Price
Vehicles						
1143	32	2004	1500 Silverado 4x4 Truck	26,900	2,000	1,500
1223	32	2005	Ford F150	27,278	3,000	1,500
Equipment						
2134	32	2012	2012 CAT 140M AWD GRADER	354,229	289,051	160,644
2135	32	2012	2012 CAT 140M AWD GRADER	354,229	289,051	160,644
2136	32	2012	2012 CAT 140M AWD GRADER	354,229	289,051	160,644
2524	32	2011	TRAILER LOAD TRAIL	12,685	8,017	5,000
	43		Bins			3,000
		•	Total	1,129,550	880,169	492,932

1. Schedule of ending balances for long term debt as of December 31, 2016

		2016	2015
Debentures -		\$	\$
	From Alberta Capital Finance Authority:		
12	4.453% due 2016 (for La Crete Gravity Sewer Line)	-	44,751
13	4.311% due 2017 (for La Crete 98th Ave, Curb, Gutter, Sidewalk)	8,958	26,312
14	4.501% due for 2027 (for Zama Tower Road Sewer)	117,315	125,888
15	4.311% due for 2017 (for FV 46th Str Sewer Line Extension)	4,623	13,577
16	4.012% due for 2018 (for Zama Water Treatment Plant)	370,217	544,584
17	4.012% due for 2018 (for Zama Wastewater System)	181,532	267,031
19	3.718% due for 2019 (for Zama Water Treatment Plant)	236,193	324,745
20	3.718% due for 2019 (for Zama Wastewater System)	69,781	95,943
21	3.334% due for 2019 (for La Crete Office Building)	370,752	486,363
22	3.334% due for 2019 (for Zama Multi-Use Cultural Building)	503,284	660,221
23	3.334% due for 2019 (for Zama Water Treatment Plant))	255,623	335,333
25	3.377% due on Dec 15,2020 (Fort Vermilion Corporate Office Expansion)	330,407	406,322
27	4.124% due on Dec 15, 2030 (La Crete Sewer Lift Station)	170,190	179,021
26	3.5635% due on Mar 15, 2021 (Ruaral Water Line)	1,076,683	1,293,582
28	2.942% due on Dec 17, 2031 (Highway #88 connector)	1,687,623	1,769,171
29	3.623% due on Dec 15, 2033 (Highway #88 connector)	9,274,109	9,662,959
30	2.526% due on Dec 15, 2030 (High Level Rural Water Line)	1,371,297	1,452,024
		16,028,587	17,687,827

2. Principal and interest repayment requirements on long-term debt over the next five years

	Principal	Interest	Total
	\$	\$	\$
To be paid in 2016	1,659,239	598,495	2,257,734
To be paid in 2017	1,658,300	539,309	2,197,609
To be paid in 2018	1,703,291	480,444	2,183,735
To be paid in 2019	1,406,568	422,671	1,829,239
To be paid in 2020	987,064	378,632	1,365,696
To be paid in 2021 to maturity	10,273,364	2,436,179	12,709,544
	17,687,827	4,855,731	22,543,557

3. Debt limit calculation

Section 276(2) of the Municipal Government Act requires that debt and debt limits as defined by Alberta Regulation 255/00 for the County be disclosed as follows:

	2015 projected	2014
	\$	\$
Total debt limit, on December 31	53,188,272	53,439,083
Total debt (principal on loans and loan guarantees), on December 31	-17,687,827	-17,905,171
Amount by which debt limit exceeds debt	35,500,445	35,533,912
Limit on debt service, in fiscal year	8,864,712	8,906,514
Service on debt in fiscal year (are interest & principal payments)	-2,290,564	-2,290,564
Amount by which debt servicing limit exceeds debt servicing	6,574,148	6,615,950

The debt limit is calculated at 1.5 times the revenue of the County (as defined in Alberta Regulation 255/00) and the debt service limit is calculated at 0.25 times such revenue. Incurring debt beyond these limitations requires approval by the Minister of Municipal Affairs. These thresholds are guidelines used by Alberta Municipal Affairs to identify municipalities that could be at financial risk if further debt is acquired. The calculation taken alone does not represent the financial stability of the County. Rather, the financial statements must be interpreted as a whole.

4. Future Debt

		2016
Debentures	-	\$
	From Alberta Capital Finance Authority:	
31	Zama Access - BYLAW NO. 821-11	3,000,000
	Total new debt	3,000,000

2015 Carry Forward Projects

TCA Project Progress Report for October 2015

Project Name	Total costs	Costs in prior years	Costs in current year up to October 31, 2015	2015 Budget	2015 Budget Remaining on October 31, 2015	Status Update on October 31, 2015	Percentage of Completion (%)	Status	Additional Cost	2016 Cost
Administration Department										
Signs with Flags for FV Office (CF)	6,940	6,940	-	18,060	18,060	Waiting on metal work to be completed	50%	CF		18,060
LC - LC Office Heating/Cooling System	-		-	100,000	100,000			Cancelled		
Server Replacement	-		-	23,000	23,000	Quote received for new chipset available Q4 2015. Installation expected Oct/Nov.	10%	Will be complete		
FV Office Building Improvements (roof and other) (CF)	144,708	144,708		5,292	5,292	Complete waiting for invoices	90%	Will be complete		
Virtual City Hall (CF)	15,585	15,585	-	4,415	4,415	This phase of project completed	100%	Done		
Office Security & Access Control	-	-	-	38,500	38,500	Finalizing quote. Installation expected in November	20%	Will be complete		38,500
FV - Xerox Replacement	-	-	-	75,450	75,450	Installation expected November 2015	10%	Will be complete		
FV - Fireproof Storage Cabinet (Records)	-	-	-	8,000	8,000	Checking prices.	10%	CF		8,000
Zama House Purchase	-	-	-	100,000	100,000	Investigating options	0%	Cancelled		
LC - Library Building	-	-	-	100,000	100,000		0%	CF		100,000
Automatic Generator Unit (FV) (CF)	83,400	77,000	6,400	11,400	5,000	Completed	100%	Done		
Council Chamber Upgrade (CF)	16,418		16,418	22,500	6,082		95%	Will be complete		
Zama Office Entrance (stones and a sign) CF)	7,246		7,246	18,000	10,754	Landscaping to be completed. No sign yet.	20%	CF		10,754
Land Purchase from ESRD (CF)	42,673	42,673	-	133,328	133,328	Cancelled	15%	Cancelled		
Land Purchase (South of High Level)	-		-	13,000	13,000		0%	CF		13,000
Total department 12			30,064	670,945	640,881				-	188,314

Fire Department

LC - High Level Aerial	-	-	-	-	-	Moved to High Level cost sharing		Reallocated to grants to local government		
LC - Command Unit	50,486	-	50,486	55,000	4,514	Complete	100%	Done		
C-Cans, training props, setting up training grounds	12,750	-	12,750	24,000	11,250	Complete	100%	Done		
FV - Compressed air foam system for rescue unit	12,630	-	12,630	12,500	(130)	Complete	100%	Done		
LC - Upgrade foam system on tanker (new)	10,995	-	10,995	11,000	5	Complete	100%	Done		
FV - New tanker/pumper, with equipment (CF)	-	-	-	375,000	375,000	Tanker ordered from First Truck Centre	0%	CF		375,000
FV - Work bench (new)	5,466	5,466		5,500	5,500	Complete	100%	Done		
ZA - Power pack (new) (CF)	9,137	-	9,137	9,500	363	Complete	100%	Done		
Total department 23			95,997	492,500	396,503				-	375,000

Project Name Total costs In Project Name Custs In Project Name	s in year 2015 Budget 2015 Budget er 31, 5 5	Status Undate on October 31, 2015	Percentage of Completion (%)	Additional Cost	2016 Cost
--	--	-----------------------------------	------------------------------	--------------------	-----------

Transportation Department

Transportation Department									
FV - Deck Replacement on PW shop	1,450		1,450	7,500	6,050	Complete	100%	Done	
FV - Shop floor repair	-		-	12,000	12,000	Awarded contract	1%	Done	
FV - Steamer Unit - trailer	28,896		28,896	32,500	3,604	Complete	100%	Done	
FV - 3/4 ton Supervisor pick up	36,124		36,124	40,000	3,876	Delivered	100%	Done	
FV - 3/4 ton pick up (Accident)	37,977		37,977	35,000	(2,977)	Delivered	100%	Done	
FV - Parks Truck 3/4 ton	38,759		38,759	37,212	(1,547)	Delivered	100%	Done	
LC - Trucks (x2)	77,848	-	77,848	80,000	2,152	Delivered	100%	Done	
FV - 48th Street & 47th Avenue	504,243	-	504,243	616,000	111,757	Work Complete	99%	Will Be Complete	
New Road Infrastructure (CF)	594,039	420,954	173,085	439,046	265,961	Ongoing	50%	CF	265,961
FV & LC - AWD Graders x3	1,329,513	-	1,329,513	1,283,661	(45,852)	Complete	100%	Done	
LC - Snow Plow Truck	195,081	-	195,081	259,000	63,919	Complete	100%	Done	
FV - BF 75117 (CF & New)	305,913	29,800	276,113	816,000	539,887	Waiting for invoices	99%	Will Be Complete	
FV & LC - Truck and Gravel Trailer	236,536		236,536	280,000	43,464	Complete	100%	Done	
LC - Packer/Roller	24,980		24,980	30,000	5,020	Complete	100%	Done	
LC - 99th Ave 101 St. to 104 Ave	1,851,220		1,851,220	1,785,000	(66,220)	Construction complete, waiting on invoices	90%	Will Be Complete	
Zama Bearspaw Crescent (CF)	13,235		13,235	33,633	20,398	Complete	100%	Done	
LC - Engineering & Design for 113 Street and 109 Ave	42,640		42,640	100,000	57,360	Public Works Committee was presented with draft on 10/20/2015	15%	CF	57,360
LC - Pave 2 Accesses	-		-	45,000	45,000	Complete, waiting for invoice	100%	Done	
Zama Utility Pole Relocation (CF)	53,513	53,513	-	8,943	8,943	Complete	100%	Done	
LC - Skidsteer 850	55,142	-	55,142	57,000	1,858	Complete	100%	Done	
LC - Tilt Deck Utility Trailer	15,894	-	15,894	16,000	106	Complete	100%	Done	
LC - Bobcat Attachment (snowblower)	5,940	-	5,940	8,000	2,060	Complete	100%	Done	
High Level South Rebuild	-	-	-	50,000	50,000	Not started	0%	CF	50,000
FV - Heavy Duty Commercial Lawn Mower	22,348	-	22,348	21,000	(1,348)	Complete	100%	Done	
Used Water Truck	45,000	-	45,000	50,000	5,000	Complete	100%	Done	
Blumenort Road & Rebuild Mile #3 on La Crete North Road	171,055		171,055	222,500	51,445	More work to be done in spring	80%	CF	51,445
Zama Access Pave (PH V) (CF)	-	-	-	6,000,000	6,000,000	Pending grants	0%	CF	6,000,000
			•				•		

Project Name	Total costs	Costs in prior years	Costs in current year up to October 31, 2015	2015 Budget	2015 Budget Remaining on October 31, 2015	Status Update on October 31, 2015	Percentage of Completion (%)	Status	Additional Cost	2016 Cost
Rocky Lane Road Repair (Front of school)	283,875	-	283,875	330,000	46,125	Complete	100%	Done		
LC - Spruce Road Rebuild (CF & New)	259,844	258,003	1,841	43,459	41,618	Complete	100%	Done		
LC - 101 St & 100 Ave - Traffic lights (CF)	205,839	22,328	183,511	197,672	14,161	Complete	100%	Done		
LC - South - Shoulder pull and road rehabilitation (CF)	70,910	70,910	-	129,090	129,090	In progress	50%	CF	100,000	229,090
Gravel Reserve (to secure gravel source) (CF)	14,349	13,845	504	137,155	136,651	In progress	0%	CF		136,651
FV - Hamlet asphalt pavement overlay 44th Ave	9,631	9,631	-	50,369	50,369	Work Complete	99%	Will Be Complete		
FV - Sand and salt shelter (CF)	-	-	-	200,000	200,000	Reviewing options	0%	CF		200,000
FV Shop Office Addition	-		-	132,250	132,250	Motion 15-12-956	0%	CF		132,250
FV - Child Lake/Boyer River road rebuilds (CF)	-	-	-	70,200	70,200	Cancelled	0%	Cancelled		
FV - North- Shoulder pull and road rehabilitation	147,600	147,600	-	461,661	461,661	Ongoing	20%	CF		461,661
Total department 32			5,652,810	14,116,851	8,464,041				100,000	7,584,418

Airport Department

LC - Pave Apron Extension	94,457		94,457	110,000	15,543	Complete	100%	Done		
FV Airport Development (CF)	1,363,667	1,363,667		16,382	16,382	In progress	0%	CF as NON TCA		
LC Instrument Approach (CF)	44,670	36,112	8,558	13,889	5,331	In progress	15%	CF as NON TCA		
Total department 33	•		103,015	140,271	37,256				-	-

Water Treatment & Distribution Department

FV & LC - Utility Trucks 3/4 Tonne Crew Cab x4	149,802	-	149,802	164,500		Complete	100%	Done		
FV - 48th Ave Waterline Replacement	2,662	-	2,662	101,000	98,338	Underground complete. Contractor to complete landscaping and paving in 2016	95%	CF		98,338
FV - Hydrant Replacement	49,020	-	49,020	65,000	15,980	Hydrant installations complete. Landscaping and sidewalk repairs to be completed in 2016	95%	CF		15,980
ZA - SCADA computer replacement	7,823	-	7,823	7,500	(323)	Complete	100%	Done		
ZA - Distribution pump house upgrades (CF & New)	74,641	74,641	-	843,928	843,928	Need to reapply for grant funding	1%	CF		843,928
ZA - Well Reclamation	3,374	-	3,374	18,000	14,626	Well reclaimed and report submitted to Alberta Environment	100%	Done		
FV - Frozen Water Services Repairs (River Road)	9,182	-	9,182	75,000	65,818	Bringing PW committee recommendation to council	5%	CF	135,700	201,518
FV - Raw Water Truck fill (pressured and filtered)	11,250		11,250	40,900		Bringing PW committee recommendation to council	5%	CF		29,650
LC - Raw Water Truckfill Upgrade	2,526		2,526	58,000	55,474	Equipment has arrived, contractors to start work mid November	10%	CF		55,474
Rural Potable Water Infrastructure	-		-	6,125,350		Contract award for Engineering Services recommendation to go to next council meeting	2%	CF		6,125,350

Project Name	Total costs	Costs in prior years	Costs in current year up to October 31, 2015	2015 Budget	2015 Budget Remaining on October 31, 2015	Status Update on October 31, 2015	Percentage of Completion (%)	Status	Additional Cost	2016 Cost
Fort Vermilion Backwash Waste Dechlorination				50,000	50,000	Motion 15-10-849				
FV - 50th St - Water & sewer extension (CF)	16,520	16,520	-	563,480	563,480	Awaiting infrastructure plan completion	1%	CF		563,480
Generators for the three water treatment plants (CF)	686,945	66,512	620,433	633,488	13,055	Complete	100%	Done		
Total department 41			856,072	8,746,146	7,890,074				135,700	7,933,718

Sewer Disposal Department

LC Lagoon Upgrade (CF)	7,147,446	6,134,541	1,012,905	1,168,809	155,904	Seeding & 1yr inspection next fall	95%	CF		155,904
Zama - Lift station upgrade (CF & New)	116,439	116,439	-	1,256,052	1,256,052	Reapply for grant funding	1%	CF		1,256,052
ZA/FV - Sewer Flusher	67,099		67,099	68,000	901	Complete	100%	Done		
LC - Main Lift Station Repair & Modification	9,810		9,810	62,000	•	Bringing PW committee recommendation to council	5%	CF		52,190
LC - Sanitary Sewermain Upgrades	20,294		20,294	475,000	454,706	Public Meeting was held, contacting owners for agreements and project to be re-tendered in the beginning of 2016	5%	CF	350,000	804,706
LC - Lift Station 5 Grinder	7,223		7,223	80,000	12,111	Manhole is installed and supplies have arrived. Electrician to install wiring and then grinder to be inserted	75%	Will be complete		
FV - 49th Ave Sewer Repair	65,161	-	65,161	90,000	24,839	Sewer main repair completed. Final landscaping will be required in 2016 after settlement	95%	Done		
Total department 42			1,182,492	3,199,861	2,017,369				350,000	2,268,852

Solid Waste Disposal

Two 40 Yard Bins (CF)	22,260	18,280	3,980	7,052	3,072	Complete	100%	Done		
Waste Bins	19,934	-	19,934	20,000	66	Complete	100%	Done		
LC - Blue Hills - Build up ramp	-		-	12,000	12,000	Contract Awarded	10%	CF		12,000
LC - Waste Transfer Station - New Lights	-	-	-	12,000	12,000	Contract Awarded to Atco	15%	CF		12,000
Total department 43			23,914	51,052	27,138		-	-	-	24,000

Planning & Development Department

LC - La Crete Production Room (GIS)	7,732	-	7,732	8,000	268	Complete	100%	Done		
Total department 61			7,732	8,000	268				-	-

Agricultural Services Department

HL - Rural Drainage - Phase II & Phase III (CF)	1,093,312	1,093,312	-	100,000	100,000	Negotiating with Dene Tha Band	0%	CF		100,000
LC - Buffalo Head/Steep Hill/Bear River Drainage (Phase I) (CF	154,167	85,433	68,734	1,314,567		Waiting for a reply from ESRD on the status of the application under the Water Act.	5%	CF	500,000	1,745,833

Project Name	Total costs	Costs in prior years	Costs in current year up to October 31, 2015	2015 Budget	2015 Budget Remaining on October 31, 2015	Status Update on October 31, 2015	Percentage of Completion (%)	Status	Additional Cost	2016 Cost
Blue Hills Erosion Repair	21,687		21,687	275,000	253,313	Construction complete, waiting for invoices	90%	Will be complete		
FV - Vehicle purchase for Ag Fieldman	35,622		35,622	40,000	4,378	Complete	100%	Done		
FV - ATV Purchase	10,113		10,113	12,000	1,887	Complete	100%	Done		
Tent	7,500	-	7,500	6,500	(1,000)	Complete	100%	Done		
Total department 63			143,656	1,748,067	1,604,411				500,000	1,845,833

Recreation Department

FV - Capital (requests from Recreation Society)	48,285	-	48,285	224,500	176,215	5%	CF		176,215
LC - Capital (requests from Recreation Society)	67,429	-	67,429	92,030	24,601	90%	CF		24,601
Grounds Improvements (2014 - FV Walking Trail) (CF)	511,276	511,276	-	36,524	36,524	0%	CF		36,524
ZA - Capital (requests from Recreation Society)	7,983		7,983	172,280	164,297	5%	CF		164,297
LC Splash Park (CF)	-	-	-	255,000	255,000	0%	CF		255,000
FV - Skate Park	10,000	-	10,000	70,000	60,000	0%	CF		60,000
Total department 71	•	•	133,697	850,334	716,637			-	716,637

Parks & Playgrounds Department

FV - Machesis Lake Water Well	9,900		9,900	9,000	(900)	Complete	100%	Done		
Block Docks for the Hutch Lake and Wadlin Lake	80	-	80	49,000	48,920	Motion 15-10-846	1%	CF		48,920
HL - Hutch Lake, construct additional sites (campground area)	-	-		15,000	15,000	Construction complete	95%	Done		
Machesis Lake - Horse camp - road (CF)	133	-	133	25,000	24,867	Road Complete	30%	CF		24,867
Bridge campground - Survey & improvements (CF)	-	-	-	39,000	39,000	Survey complete, waiting for drafting and further information	10%	CF		39,000
LC - Wood Splitter	21,776	-	21,776	20,900	(876)	Complete	100%	Done		
FV - Table & Fire Pit Replacement	6,780	-	6,780	7,000	220	Complete	100%	Done		
Wadlin Lake - Grounds improvements (CF)	4,226		4,226	20,000	15,774	Clearing Done	50%	CF	50,000	65,774
FV - Walking Trails (CF)	10,000	9,275	725	725	-	Complete	100%	Done		
Total department 72			43,620	185,625	142,005				50,000	178,561

TOTAL	2015	Capital	Projects

8,273,069 30,209,652 21,936,583

1,135,700	21,115,333
1,133,700	21,113,333

Non-TCA Project Progress Report for October 2015

Project Name	Costs in current year up to October 31, 2015	2015 Budget	2015 Budget Remaining on October 31, 2015	Status Update on October 31, 2015	Status	Additional Cost	2016 Cost
Administration Department	,						
Information Technology budget	41,911	61,934	20,023		CF		20,023
Regional Housing Study	1	21,679	21,679		Done		
HL - Building Repairs	-	8,000	8,000		CF		8,000
Zama Office Furniture (CF)	-	12,955	12,955		CF		12,955
FV - Base Board Heaters	6,155	10,000	3,845		Done		
LC - New Lights GIS Office	2,781	3,000	219		Done		
I.T. Budget - Staff P.C.s , software licenses, etc	18,115	45,600	27,485		CF		27,485
I.T. Budget - Network, Printer, iPads/Phones	3,632	10,300	6,668		Will be complete		
I.T. Budget - Wireless infrastructure & website	4,080	29,000	24,920		CF		24,920
Phase I - Rainbow Lake - Fort Nelsen Connection (CF)	7,476	8,881	1,405		Done		
Disaster Emergency Risk Assessment & Planning (CF)	-	8,010	8,010		CF		8,010
Total Department 12	84,150	219,359	135,209			-	101,393

Fire Department

Pagers/Radios for FDs (CF)	168,774	182,360	13,586	CF	15,000	28,586
LC - Hoses, tools, PPV, fans etc for back up truck	20,083	20,000	(83)	Done		
LC - Tompkins Repair Parking Lot	-	5,000	5,000	Done		
ZA - Zama Vegetation Management Plan	-	200,000	200,000	Cancelled		
Total Department 23	188,857	407,360	218,503		15,000	28,586

Project Name	Costs in current year up to October 31, 2015	2015 Budget	2015 Budget Remaining on October 31, 2015	Status Update on October 31, 2015	Status	Additional Cost	2016 Cost		
Ambulance Department									
FV - construct gas meter guard at EMS station	-	3,000	3,000		Will be done		3,000		
FV - Eavestrough	1,351	1,500	149		Done				
Total Department 25	1,351	4,500	3,149			-	3,000		

Transportation Department

FV - Variety of Tools (CF)	6,880	10,739	3,859	Done		3,859
ZA - Zama Access Road	10,401	80,500	70,099	CF	30,000	100,099
LC - Utility Right-of-Way Clearing	3,000	15,000	12,000	Done		
FV - Antique fire truck restoration	357	4,800	4,443	CF		4,443
LC & FV - Road disposition - Survey work	-	50,000	50,000	CF		50,000
Assumption Hill Improvements (ditching)	-	20,000	20,000	CF		20,000
Hwy88 Km Markers	2,852	8,720	5,868	Done		
Total Department 32	23,490	189,759	166,269		30,000	178,401

Airport Department

FV & LC Papi Lights (CF)			21,713	CF from TCA	10,700	32,413
Total Department 33	1	1	•		10,700	32,413

Water Treatment & Distribution Department

Mackenzie Pottable Water Supply Study	88,900	90,000	1,100	Will be complete	
FV - Light Replacement	15,765	15,000	(765)	Done	

Project Name	Costs in current year up to October 31, 2015	2015 Budget	2015 Budget Remaining on October 31, 2015	Status Update on October 31, 2015	Status	Additional Cost	2016 Cost
Master Meters	228,063	253,180	25,117		Will be complete		
FV & ZA - WTP, construct gas meter guards	-	4,500	4,500		Will be complete		
LC - Filter Media Replacement	34,517	95,000	60,483		Done		
Total Department 41	367,245	457,680	90,435			-	-

Sewer Disposal Department

LC - Northpointe Lift Station Fence	-	8,000	8,000	Done	
Total Department 42	-	8,000	8,000		-

Solid Waste Disposal

FV - Transfer Station Composting Program	-	5,000	5,000	CF		5,000
LC - Transfer Station Composting Program	-	5,000	5,000	CF		5,000
LC - Waste Packer Plan	-	5,000	5,000	CF		5,000
Total Department 43	-	15,000	15,000		-	15,000

Planning & Development Department

LC - La Crete Streetscape Design	-	65,000	65,000	CF	5,000	70,000
Infrastructure Master Plans (CF)	53,251	127,602	74,351	CF		74,351
FV - Fort Vermilion Heritage Design Guide	-	30,000	30,000	CF		30,000
Economic Development Action Plan	-	50,000	50,000	CF		50,000
Rural addressing signs	108,300	395,000	286,700	CF		286,700

Project Name	Costs in current year up to October 31, 2015	2015 Budget	2015 Budget Remaining on October 31, 2015	Status Update on October 31, 2015	Status	Additional Cost	2016 Cost
Total Department 61	161,551	667,602	506,051			5,000	511,051
					Projects will I	be combined for	2016 budget
Agricultural Services Department							
Master Drainage Plan Project	36,371	80,304	43,933		CF		43,933
Total Department 63	36,371	80,304	43,933		•	-	43,933
Parks & Playgrounds Department FV - Bridge Campsite Swingset	3,940	5,000	1,060		Done		
LC - Atlas Rec Lease 820035	9,200	10,200	1,000		Done		
Wadlin Lake - Fire pits (CF)	-	1,500	1,500		CF		1,500
La Crete Main Street Beautification (CF)	-	18,227	18,227		CF		18,227
Hutch Lake Stairs (CF 2013CAP)	1,283	2,131	848		Will be Complete		
Machesis Lake - Fire pits and picnic tables	-	5,000	5,000		Will be Complete		
Wadlin Lake - Blocking for dock	-	2,500	2,500		CF		2,500
Total department 72	14,423	44,558	30,135			-	22,227
TOTAL 2015 Capital Projects	877,438	2,094,122	1,216,684			60,700	936,004

Page	4	of	4
2	5		

2016 Capital Budget

MACKENZIE COUNTY

TCA Projects 2016

	(1 - Maintain service, 2 - Maintain but can wait 1 year, 3 - Increase service, 4 - Political)							
			External Funding		Interna	l Funding		
ating	Project Description	2016 project cost	Other Sources (non- grant)	Municipal levy	RS-type	Restricted Surplus (previous years)	Debenture	NOTES
	(12) - Administration Department							
1	FV - Phone System Upgrade	20,000)					
	Total department 12	20,000	-	-		-	-	
	(23) - Fire Department							_
1	FV - Fort Vermilion Fire Hall Construction							placing \$225,000 into a reserv
2	LC -Aerial Unit Upgrade	30,000						build up over three years
	LC - New Tanker/Pumper (with equipment)	30,000						placing \$125,000 into a reserv
-		22.222						build up over three years
	Total department 23	30,000	-	-		-	-	₫
	(32) - Transportation Department							
1	Heliport Road	285,000						Was \$500k changed to oil
1	AWD Graders (x3) LC, ZA, FV (2-16M, 1-14M)	1,416,000						#2134, #2135, #2136
1	FV - 6" pump w/hoses	28,000						
1	FV- 43rd Ave, East of 50th Street	135,000						
1	FV - 45 Ave Cul-de-sac, East of 52nd Street	140,000						Rural std
1	FV - PW Pick up Truck	40,000						#1223
1	Rocky Lane Store Road Reconstruction	400,000						
1	FV - Sander	10,000						
1	FV - Skid Steer Broom	7,000						
1	FV - Snowplow blade	5,500						
1	LC - Packer/Roller LC - Sander/Spreader	25,000 10,000						
1	LC - Crew Cab 4x4 Trucks (x2)	80,000						#1143 & LH replacement
	LC - 94th Ave Ashphalt Overlay	870,000						# 1143 & Efficiacement
1	LC - Lagoon Access Paving	25,000						with 94th overlay
1	LC - Dump Trailer	22,000						#2524
1	LC - Loader Scales	9,996						
	LC - Salt shed	300,000						Insurance payment - Dec 20
	ZA - Tractor	30,000						, ,
	BF 78103	120,000						
	Total department 32	3,958,496	604,407	-		-	-	
	(33) - Airport Department							11070 11 -
1	FV - Pole Tarp Storage Shed	45,000]			NOT Consider Zama tarp she

	001/	External Funding		Internal	Funding		
Rating Project Description	2016 project cost	Other Sources (non- grant)	Municipal levy	RS-type	Restricted Surplus (previous years)	Debenture	NOTES
Tabel day artin and 20	45.000	T		T			T
Total department 33	45,000	-	-		-	-	_
(41) - Water Treatment & Distribution Department							
1 LC - Paving Raw Water Truckfill Station	48,000						Pave with 94th Avenue
1 FV - Paving for Water Treatment Plant	250,000						
Total department 41	298,000	-	-		-	-	
(43) - Solid Waste Disposal							_
1 Waste Bins 40 & 6 yd	40,000	3,000					Bins
1 ZA - WTS Fence	25,000						
Total department 43	65,000	3,000	-		_	-	
(61) - Planning & Development Department							
1 New GIS Computer	9,000						
Total department 61	9,000	-	-		-	-	
(72) - Parks & Playgrounds Department							
1 FV - Hutch Lake Caretaker Site Development	15,000						
1 D.A. Thomas Park - Shelter Repair	6,000						
1 LC - Concrete Toilets Knelsen Park	16,000			MR	16,000		Municipal Reserve
1 FV - D.A. Thomas Park - Steps	10,000						
Total department 72	47,000	-	-		16,000	-	
TOTAL COLL ON THE PARTY	4 470 407	(07.407			1/ 000		1
TOTAL 2016 Capital Projects	4,472,496	607,407	-		16,000	-	<u> </u>

2016 Budget

December 21, 2015

Taxation & Assessment

2016 Budget December 21, 2015

What is property assessment?

"Property assessment is the process of assigning a dollar value to a property for taxation purposes. In Alberta, property is taxed based on the *ad valorem* principle. *Ad valorem* means 'according to value.' This means that the amount of tax paid is based on the value of the property.

"Property taxes are a primary source of revenue for municipalities. Property taxes are used to finance local programs and services. ...

"The assessment and taxation system begins with the laws outlined in the *Municipal Government Act*. All activities that are associated with property assessment and taxation are governed by this legislation and its regulations."

Source: Guide to Property Assessment and Taxation in Alberta, published by Alberta Municipal Affairs.

How is the tax rate calculated?

Revenue requirement / Assessment base = Tax rate.

What is the County's revenue requirement?

The County's cash requirement decision worksheet identifies revenue requirements for operating, capital, and restricted surplus contributions.

2016 Budget December 21, 2015

MGA references to tax rate

MGA states:

354 (1) The property tax bylaw must set and show separately all of the tax rates that must be imposed under this Division to raise the revenue required under section 353(2).

- (2) As rate may be different for each assessment class or sub-class referred to in section 297.
- (3) The tax rate may be different for each assessment class or sub-class referred to in section 297.
- (3.1) Despite subsection (3), the tax rate set for the class referred to in section 297(1)(d) to raise the revenue required under section 353(2)(a) must be equal to the tax rate set for the class referred to in section 297(1)(b) to raise revenue for that purpose.

MGA, 297 – sets out four classes – 1- residential; 2- non-residential (297(1)(b)); 3- farm land; 4-machinery and equipment (297(1)(d))

MGA, 353 – authorizes council to pass a property tax bylaw annually and impose a tax in respect of property to raise revenue.

Special provisions of property tax bylaw (regarding minimum tax)

- 357 (1) Despite anything in this Division, the property tax bylaw may specify a minimum amount payable as property tax.
- (2) If the property tax bylaw specifies a minimum amount payable as property tax, the tax notice must indicate the tax rates set by the property tax bylaw that raise the revenue required to pay the requisition referred to in section 326(a)(ii).

MGA, 326(a)(ii) - refers to the Alberta School Foundation Fund requisition

What is Mackenzie County's minimum tax?

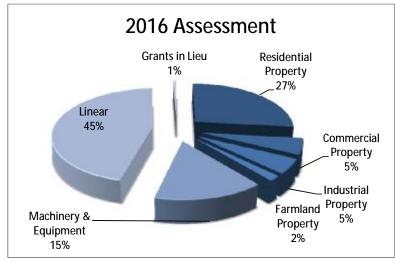
Mackenzie County has applied the following minimum tax in its 2015 property tax bylaw:

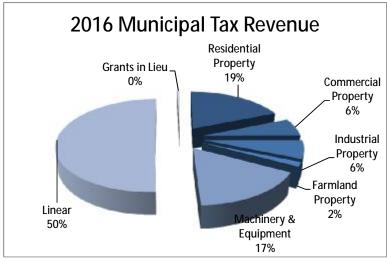
- \$200 for Residential (approximately \$45,711 in extra revenue)
- \$400 for Non-Residential (approximately \$284,806 in extra revenue)
- \$35 for Farmland (approximately \$36,026 in extra revenue)

	2015 assessment	% change estimated	2016 estimated assessment	2016 projected revenue
Residential Property	661,391,170	5.51%	697,838,840	5,272,181
Commercial Property	127,738,210	11.63%	142,594,090	1,725,583
Industrial Property	130,728,160	-0.93%	129,514,950	1,790,678
Farmland Property	44,367,980	-0.04%	44,349,520	413,339
Machinery & Equipment	415,631,390	-6.57%	388,331,400	4,627,021
Linear	1,171,219,970	1.27%	1,186,091,419	14,121,053
Grants in Lieu	14,994,580	2.11%	15,311,600	111,338
Total Taxable Assessment	\$2,566,071,460	1.48%	\$2,604,031,819	\$28,061,193
Tax exempt assessment	168,933,860	3.07%	174,122,080	0
Total Assessment	\$2,735,005,320	1.58%	\$2,778,153,899	\$28,061,193

Notes:

- (1) Please note that 2015 tax bylaw rates were used in the calculation of the projected 2016 tax revenues.
- (2) Municipal tax revenue has increased from \$27,731,137 (2015 actual) to 28,061,193 (2016 budget) due to an increase in estimated assessment by 1.58%.





Municipal Reserves

Contributions to Reserves as per established Policies MACKENZIE COUNTY MUNICIPAL RESERVES

Schedule F

			To be used	Transfer from		
		Estimated	for 2016	Operating to	Interfund	Estimated
Account	Name	(Dec. 31, 2015)	projects	Reserve	Transfers	(Dec. 31, 2016)
	Operating Fund Reserves:					
4-12-709	Bursaries					-
4-12-710	Operating Fund Reserve - incl. non-TCA	4,607			(4,607)	-
4-12-711	General Operating	2,135,594		-	258,062	2,393,657
4-32-714	Gravel Reclamation	22,377				22,377
4-32-720	Gravel Crushing	82,312				82,312
4-41-712	Off-Site Levy	1,129,325				1,129,325
4-51-712	Grants to Other Organizations	506,856			(506,856)	-
4-61-712	Development	55,983			(55,983)	-
4-71-715	Non-profit Organizations			370,000	506,856	876,856
4-72-713	Subdivisions Reserve	197,473			(197,473)	-
4-72-714	Municipal Reserve	297,199	(16,000)			281,199
	Subtotal - Operating Fund Reserves	4,431,726	(16,000)	370,000	-	4,785,726
	Capital Fund Reserves:					
4-12-712	Incomplete Capital - Administration	9,246			(9,246)	-
4-23-712	Incomplete Capital - Fire Department	105,570			(105,570)	-
4-23-765	Emergency Service	1,007,413		550,000	105,693	1,663,106
4-26-712	Incomplete Capital - Enforcement	123		,	(123)	-
4-31-761	Vehicle & Equipment Replacement	2,235,934		250,000	(485,934)	2,000,000
4-32-713	Roads (General)	3,096,217		500,000	762,927	4,359,144
4-32-715	Walking Trails - Fort Vermilion	-		,		-
4-32-716	Walking Trails - La Crete	0				0
4-32-717	Walking Trails - Zama					-
4-32-719	Incomplete Capital - Public Works	276,993			(276,993)	-
4-33-712	Incomplete Capital - Airport	120,442			(120,442)	-
4-37-714	Drainage	1,508,000	(500,000)	350,000	,	1,358,000
4-41-713	Water Treatment Plant	18,108			146,063	164,171
4-41-714	Water (Line and Surplus water & sewer)	28,352		923,308	199,556	1,151,216
4-41-760	Water Upgrading	146,063		·	(146,063)	-
4-42-760	Sewer Upgrading	161,556			(161,556)	-
4-43-712	Incomplete Capital - Waste	35,000			(35,000)	-
4-43-760	Waste	3,000			(3,000)	-
4-43-761	Garbage Projects (incl. capital)	8,500			(8,500)	-
4-61-713	Incomplete Capital - Development	28,509			(28,509)	-
4-71-712	Recreation Reserve - Zama	0			, ,	0
4-71-713	Recreation Reserve - Fort Vermilion	93,095				93,095
4-71-714	Recreation Reserve - La Crete	30,050				30,050
4-72-712	Recreation and Parks	310,054		50,000	(160,054)	200,000
4-72-711	Incomplete Capital - Recreation	320,242			(320,242)	-
4-97-760	General Capital	1,559,308			646,993	2,206,301
	Subtotal - Capital Fund Reserves	11,101,775	(500,000)	2,623,308	-	13,225,083
		,,.,.	(=========	, , .		.,,
	TOTAL RESERVES	15,533,501	(516,000)	2,993,308	-	18,010,809

Current	Ranges		
		Change	Annual Transfer
Min	Max	Max to	Policy
			,
			Unused
500,000	1,000,000	5,000,000	50% Surplus
			\$1/m3 Crushed
200,000	500,000		Unspent annual
	80,000		20,000
300,000	1,000,000	500,000	200,000

300,000	1,000,000	500,000	200,000
500,000	1,000,000	2,000,000	250,000
1,000,000	5,000,000		500,000
	100,000		
	100,000		
	100,000		
500,000	1,000,000	2,000,000	250,000
500,000	1,500,000	5,000,000	
	00.000		
	90,000		
	90,000		
100.000	90,000		F0 000
100,000	250,000		50,000
500.000	4 000 000	F 000 000	F00/ 0 1
500,000	1,000,000	5,000,000	50% Surplus

Grants to Non-Profit Organizations

MACKENZIE COUNTY

Summary of 2016 Grants to Other Organizations (NPOs)

Summary of grants:	2016 Budget	2016 Budget 2016 2015 2014		2014	2013	2012
Mackenzie County Library Board		228,000	228,000	226,026	226,026	186,756
Recreation Boards		1,570,990	1,105,901	983,215	915,582	1,152,876
FCSS		406,514	293,341	293,341	293,341	293,341
Agriculture		133,000	150,000	85,500		
Grants to other organizations		881,507	402,500	391,500	391,500	372,500
		3,220,011	2,179,742	1,979,582	1,826,449	2,005,473

Specification of requests by location:

Location	FCSS	Other Grants	Recreation Boards	Agriculture	Mackenzie County Library	Total
3 Recreation Boards - Capital			546,607			546,607
Fort Vermilion	204,600	130,982	405,060			740,642
La Crete	194,889	575,025	480,646			1,250,560
Zama	7,025	8,000	138,677			153,702
High Level		55,000				55,000
Rocky Lane		26,000				26,000
Rainbow Lake						0
Library					228,000	228,000
Other (Regional)		83,000		133,000		216,000
Cemeteries		3,500				3,500
Tourism						0
Total 2016 Requests	406,514	881,5 07	1,570,990	133,000	228,000	3,220,011

Mackenzie County Library Boards

Mackenzie Library Board

	2016 Budget	change	2016 Request	change	2015	change	2014	change	2013	change	2012	change
Mackenzie Library Board			212,500	0.0%	212,500	0.9%	210,526	0.1%	210,216	0%	170,946	0%
Town of High level Cost Sharing*			15,500		15,500		15,500		15,810		15,810	
Total	-		228,000		228,000		226,026	0.0%	226,026	0%	186,756	0%

		2016 Budget	2016 Requests	2015	2014	2013	2012
FV Recreation	Capital - see specification		390,000	129,500	53,500	64,862	200,00
Society							
	Operating - Board & Facilities		241,300	185,850	172,083	149,638	142,512
	Total requested		631,300	215 250	225 502	214 500	242 517
	Total requested	-	031,300	315,350	225,583	214,500	342,512
	Paid by County: Operating - utilities		145,768	92,025	114,064	109,470	81,350
	Operating - unities Operating - insurance		17,992	17,555	17,794	16,030	11,895
	Total requested + paid by County		795,060	424,930	357,442	339,999	435,757
	retainequested in paid by equity		745,000	424,730	337,442	337,777	433,737
LC Recreation	Capital - see specification	1	126,607	82,030	220,000	86,000	88,50
Society	Capital - see specification		120,007	02,000	220,000	00,000	
	Operating - Board & Facilities		298,600	242,585	224,616	195,318	186,01
	operating board a racinities			,	,,		
	Total requested	-	425,207	324,615	444,616	281,318	274,517
	Paid by County:						
	Operating - utilities		144,416	125,000	136,924	106,360	119,000
	Operating - insurance		37,630	38,319	37,257	35,999	26,67
	Total requested + paid by County	-	607,253	487,934	618,797	423,677	420,190
Zama	Capital - see specification		30,000	78,200	43,500	31,000	19,00
Recreation			110,000	110,000	110,000	102 274	00.45
Society (excl.	Operating - Board & Facilities		118,880	118,880	118,880	103,374	98,451
FCSS & excl.	Total requested		148,880	197,080	162,380	134,374	117,45
Chamber of	Paid by County:	-	148,880	197,080	102,380	134,374	117,43
Commerce)	Operating - Utilities		13,907	8,975	11,150	11,292	9,700
	Operating - utilities Operating - Insurance		5,890	5,885	5,832	6,240	6,499
	Total requested + paid by County		168,677	211,940	179,362	151,906	133,650
	Total requested + paid by county		100,011	211,740	177,302	131,900	133,030

Summary	2016 Budget	2016 Requests	2015 Budget	2014 Budget	2,013	2,012
Total capital (County's portion)	-	546,607	289,730	198,780	181,862	307,500
Total operating	-	658,780	547,315	515,579	448,330	426,980
Total capital + operating	-	1,205,387	837,045	714,359	630,192	734,480
County-paid utilities & insurance	-	365,603	287,760	323,021	285,390	255,117
Grand total	-	1,570,990	1,124,805	1,037,380	915,582	989,597

Specification of Capital Grant Requests for 2016	2017	Cost Al	location - App	roved?		
(includes non-TCA items)	2016 Requests	Rec. Board cost share	County cost share	Total	Notes	
Fort Vermilion Recreation Society:						
Ice plant			-	-	increased Recreation Reserve contribution by \$200,000 (\$100,000 per ice plant)	
Ball Diamonds	300,000			-	Waiting for grant application approval. Cost share of \$80000 each was approved in 2015 subject to grant approval and fundraising.	
Canoes for Rent	10,000	10,000	10,000	20,000		
Rodeo Grounds	20,000	20,000	20,000	40,000		
Covered Gazebo for Splash Park	10,000		10,000	10,000		
Playground Equipment	10,000		10,000	10,000		
Curling Rink Renovations	10,000	10,000	10,000	20,000		
Mobile Debit Machine	5,000		5,000	5,000		
Air Conditioning in Hall	20,000	20,000	20,000	40,000		
Gym Equipment	5,000		5,000	5,000		
Subtotal - Fort Vermilion Recreation Society	390,000	60,000	90,000	150,000		
La Crete Recreation Society:						
Ice plant room modernization/upgrade (Chiller)			-		Set aside and add \$150,000 next year - total estimated project cost is \$300,000. Part 2 of 3 for the ice plant modernization project (included \$150,000 in contribution to Recreation Capital Reserve) The 2016 request from the La Crete Recreation Society was \$190,000	
Bluehills rink	30,000		30,000	30,000	Replace boards & repair shack	
Outdoor lights (front arena & players' entrance)	5,200		5,200	5,200	8 new lights out front of arena & players' entrance	
Upgrade counters & cupboards in minor hockey kitchen	4,800		4,800	4,800		
Bowling Alley repairs & upgrade	20,147		20,147	20,147	Replace ball catchers & cupboards; sand bowling lanes	
2 NHL nets	2,700		2,700	2,700		
Wheel chair lift for hall	47,760		47,760	47,760	Requests received to make upstairs hall wheelchair accessible	
Wind mesh for Blumenort tennis courts	3,500		3,500	3,500	accessible	
Painting pickleball courts	1,500		1,500	1,500		
Outdoor Storage Facility (uninsulated)	11,000		11,000	11,000	Uninsulated extension for Zamboni service & storage behind arena	
Subtotal - La Crete Recreation Society	126,607	-	126,607	126,607		
Zama Recreation Society:						
Water Line to Outdoor Rink Shack	30,000		30,000	30,000	Install on-demand hot water tank to be used for flooding	
Subtotal - Zama Recreation Society	30,000	-	30,000	30,000		

Mackenzie County

Schedule of Recurring Grants - FCSS

	2016 Budget	change	2016 Requests	change	2015 Budget	change	2014	change	2013	change	2012	change
Fort Vermilion FCSS			204,600	75%	117,227	0%	117,227	0%	117,227	0%	117,227	0%
La Crete FCSS			194,889	15%	169,089	0%	169,089	0%	169,089	0%	169,089	0%
Zama FCSS			7,025	0%	7,025	0%	7,025	0%	7,025	0%	7,025	0%
Total FCSS Funding Requested:			406,514		293,341		293,341		293,341		293,341	
Provincial FCSS Funding (80%)			298,682		252,273		234,673		234,673		234,673	
Municipal Share (20%)			74,671		63,068		58,668		58,668		58,668	
Provincial + Municipal funding available:			373,353		315,341		293,341		293,341		293,341	
Requested over funding available:			33,161				0		0		0	

The 20% municipal share is funded by the County's municipal taxes.

Mackenzie County Grants to Other Non-Profit Organizations

Organization	Operating or Capital	Current Service Provisions	2016 Request an increase due to	2016 Budget	2016 Requests	2015
FV Agricultural Society - Heritage Centre	Operating	Heritage Museum	Preservation, restoration, promotion		36,000	25,000
FV Area Board of Trade	Operating	Economic development	Community/ Hamlet Enhancement		23,500	12,000
FV Royal Canadian Legion, Branch 243	Operating	Utilities & Other			6,000	6,000
FV Seniors' Club	Operating	Drop-in centre			4,000	4,000
FV Friends of the Old Bay House Society	Capital	Heritage preservation	To cover the MEDC commitment and operating costs		30,550	-
La Crete Recreational Society - Rec. Programs Director					-	50,000
LC Area Chamber of Commerce	Operating	Operating Funds			25,000	23,000
LC Agricultural Society - Mennonite Heritage Village	Capital	Heritage preservation	Enclose half of the south equipment shed to preserve vehicles and equipment. Install driveway signage		23,025	10,000
	Operating	Heritage preservation	Total operating costs are \$163,861		75,000	35,000
	Operating	Utilities & Insurance	Utilities		38,000	30,000
LC Community Equine Centre	Operating	Proposal for year round riding facility	Equine Centre. Total project costs \$739,653.00		250,000	
LC Ferry Campground Society	Capital	Purchase additional playground equipment	Playground equipment		25,000	-
LC Field of Dreams Stampede Committee (Rodeo)	Capital	Rodeo Events	Roof over bleachers		80,000	-
LC Meals for Seniors	Operating	Provides a hot noon meal and social interaction for residents of the La Crete Altenhein			6,000	4,000
LC Seniors Inn (drop-in centre)	Operating	Seniors services			3,000	3,000
LC Walking Trails - in TCA budget	Operating					10,000
LC Peace Country Gleaners Society	Capital	Planting, harvesting, processing	Growing & dehydration of vegetables for soup mixes		40,000	
LC Polar Cats	Operating	Winter recreational activities	Trail development & maintenance		10,000	5,000
HL Rural Community Hall	Operating	Community Hall	·		10,000	10,000
Int Ruiai Community naii	Capital	Community events	Picnic table, new outhouses		10,000	7,000
HL Agricultural Society	Capital		Dance floor - Roof		10,000	
Watt Mountain Wanderers	Operating	Machesis Lake trail reclamation	Emergency warm up shelter		15,000	10,000
Northern Lights Regional Humane Society	Operating	Promote responsible pet ownership (includes spaying/ neutering of all household pets	Control amount of unwanted & euthanized animals in area		10,000	
De alord and Agricultured Constant	Capital	Agricultural programs, cross country ski			12,000	14,000
Rocky Lane Agricultural Society	Operating	trails, ski rental facility, riding arena,			14,000	14,000
Eagles Nest Bible Camp (SCA Int'l)	Capital	Religion, bible camp, activities for disadvantage youth	Log house renovation		12,500	-
ZA Chamber of Commerce	Operating	Economic Development; Communities in	Bloom		8,000	8,000
	Capital	Dolly ore Hood Stort was around to all lives	Replace fence at Fort Vermilion Head Start		11,619	
Brighter Futures Society	Capital	Delivers Head Start programs to children and parenting support to parents and	Replace furnace & hot water tank in La Crete Head Start		5,113	
	Capital	caregivers	Replace computer in Administration		1,700	
	Operating - C/F	Experimental Agricultural Programs	Operating Grant		50,000	50,000
Mara			Environmental Funding Stream Grant		15,000	

Organization	Operating or Capital	Current Service Provisions	2016 Request an increase due to	2016 Budget	2016 Requests	2015
	•	•	•	•		•
Frontier Veterinary Services	Operating	Provide medical care for animals	To subsidize for large animals & provide a performance based grant		66,000	100,000
Farm Women's Conference/Farm Safety	Operating				2,000	
REDI	Operating	Regional Economic Development			28,000	28,000
Mackenzie Tourism (DMO)	Operating				15,000	15,000
High School Bursaries	Operating	Bursary program			25,000	25,000
Miscellaneous		Small requests during a year			15,000	15,000
Cemeteries	Operating	Cemeteries maintenance			3,500	3,500
				-	1,014,507	551,500

943,007

480,000

Mackenzie County Cemeteries

	2016 Budget	2015	2014	2013	2012
St. Henry's RC Cemetary	500	500	500	500	500
St. Luke's Anglican Cemetary	500	500	500	500	500
La Crete Bergthaler	500	500	500	500	500
La Crete Christian Fellowship	500	500	500	500	500
North Paddle River Cemetary	500	500	500	500	500
Cornerstone Evangelical Church	500	500	500	500	500
Ruthenian Greek Cemetary	500	500	500	500	500
	3,500	3,500	3,500	3,500	3,500